

To view an archived recording of this presentation please click the following link:

https://youtu.be/cGwX_ING4wM

Please scroll down this file to view a copy of the slides from the session.

Disclaimer

This document was created by its author and/or external organization. It has been published on the Public Health Ontario (PHO) website for public use as outlined in our Website Terms of Use. PHO is not the owner of this content. Any application or use of the information in this document is the responsibility of the user. PHO assumes no liability resulting from any such application or use.



2023 WILDFIRE SMOKE EXPOSURE AND PUBLIC HEALTH IN ONTARIO: TRIANGULATION OF EVIDENCE

Hong Chen Research scientist Health Canada & Public Health Ontario May 23, 2024

YOUR HEALTH AND SAFETY ... OUR PRIORITY.

Learning objectives

1. Discuss the acute impact of wildfire smoke exposure on human health, especially among Ontarians

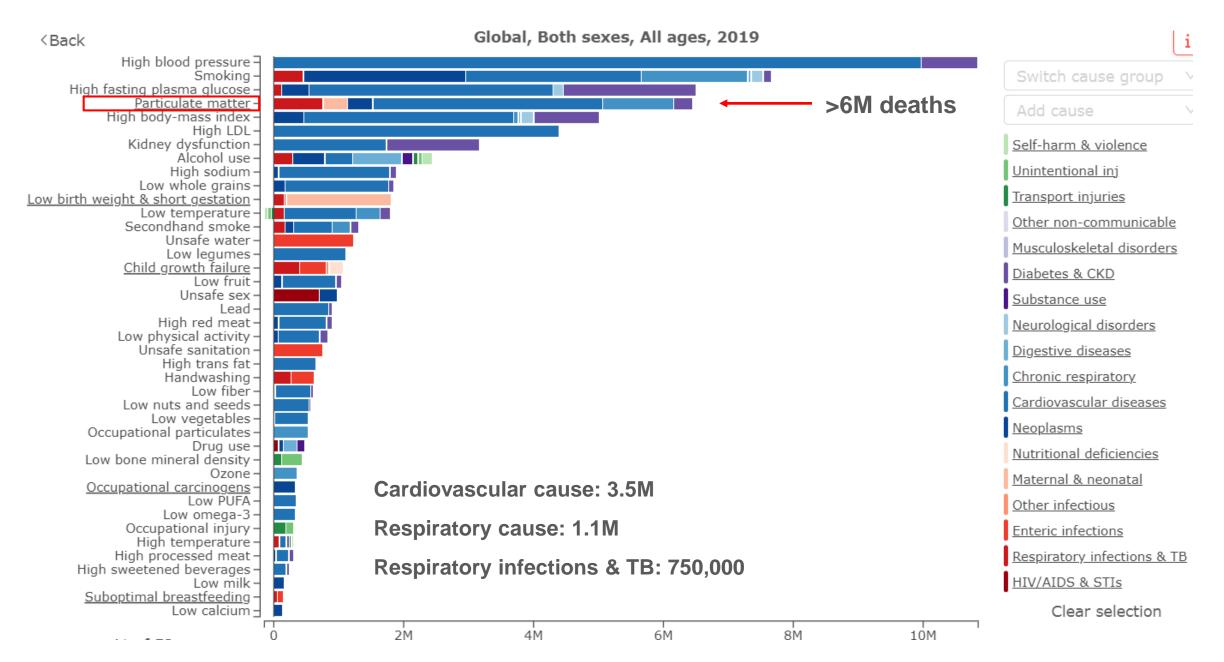
- 2. Describe data sources and new findings in the area of wildfire-related health research
- 3. Describe the principles and the emerging methodologies in triangulating evidence in health research

Disclaimer

This presentation was created by its author. It will be published on the Public Health Ontario (PHO) website for public use as outlined in our Website Terms of Use. PHO is not the owner of this content. Any application or use of the information in this document is the responsibility of the user. PHO assumes no liability resulting from any such application or use.



Source: https://www.timeshighereducation.com/peer-review-way-validating-research-bunk



Source: https://vizhub.healthdata.org/gbd-compare/

Air pollution is an ongoing public health concern in Canada

• PM_{2.5} accounted for an estimated 10,000 premature deaths in 2016

Health Santé Canada Canada

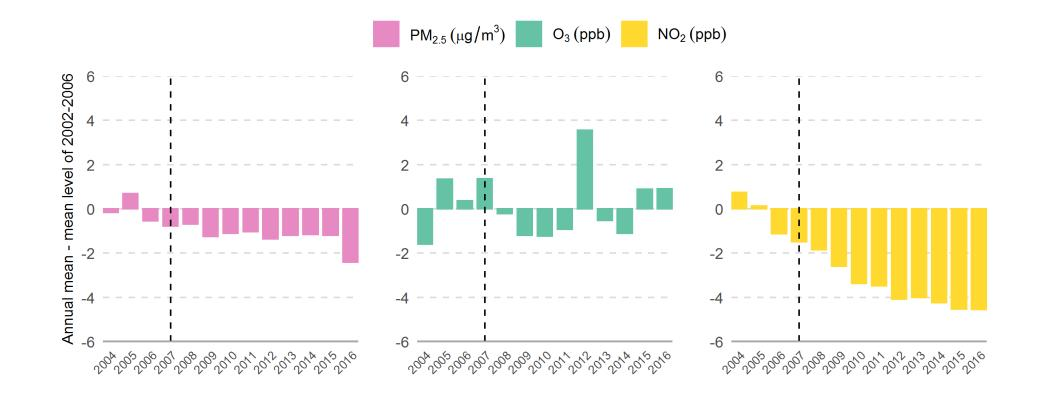
Health Impacts of Air Pollution in Canada

Estimates of premature deaths and nonfatal outcomes

2021 Report



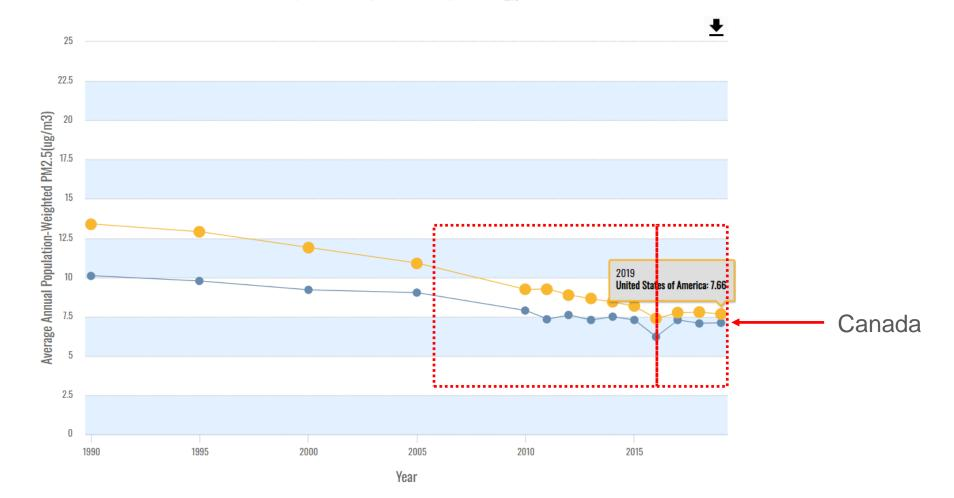
Any observable benefit from the past air quality improvements in Canada?



From 2007 to 2016, joint change in exposures to 3 pollutants was found to prevent 609 deaths/M population and gain 2,652 years of life/M in Canada

Trend of PM_{2.5} in North America, 1990-2020

Average Annual Population-Weighted PM_{2.5}





CULTURE J MUSIC O PODCASTS & SHOWS Q SEARCH I NEWS

CLIMATE

How wildfire smoke is erasing years of progress toward cleaning up America's air

SEPTEMBER 20, 2023 - 11:00 AM ET

By Aleiandra Borunda





A firefighter battles the 2020 Creek Fire in Madera County, Calif. (Associated Press)

CALIFORN

The New York Times

The Reach of Wildfire Smoke Is Going Global and Undoing Progress on Clean Air

In the United States, smoke from wildfires is undoing progress from the Clean Air Act. In poorer countries, the situation is even worse.



Los Angeles Times

A single, devastating California fire season wiped out years of efforts to cut emissions



CALIFORNIA FOR SUBSCRIBERS GardaWorld heist: The reason \$30 million was in a Sylmar warehouse and not a bank

COMPANY TOWN FOR SUBSCRIBERS

Shari Redstone was poised to make Paramount a Hollywood comeback story. What happened?

CALIFORNIA FOR SURSCRIBERS

> These are the California cities where \$150,000 still buys you a home. Could you live here?

LIFESTYLE FOR SURSCRIBERS Walking all 28 miles of L.A.'s longest street in a day tested our limits



urned the New York City sky dark vellow in June

nature

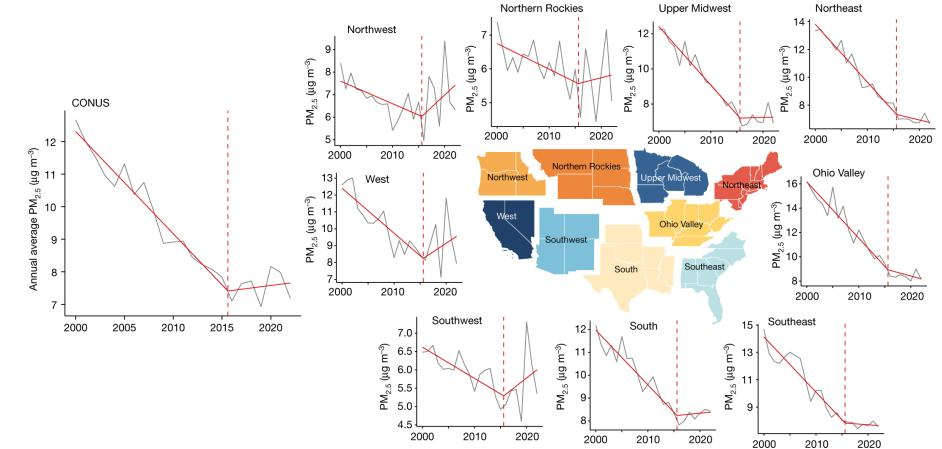
Explore content v About the journal v Publish with us v

nature > articles > article

Article | Published: 20 September 2023

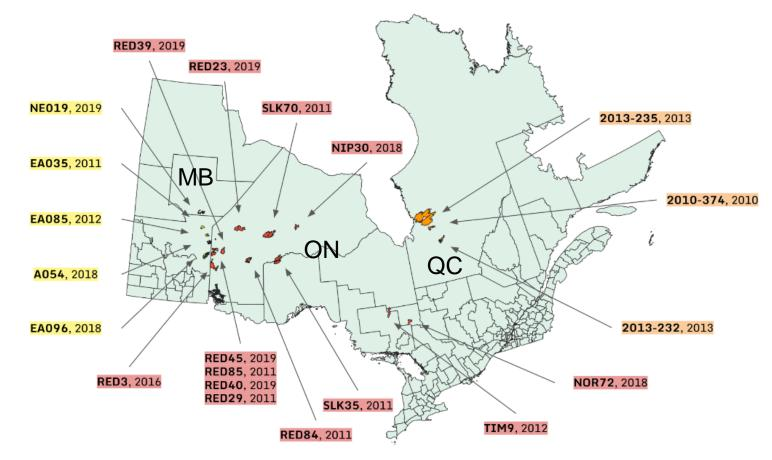
The contribution of wildfire to $PM_{2.5}$ trends in the USA

<u>Marshall Burke</u>[™], <u>Marissa L. Childs</u>, <u>Brandon de la Cuesta</u>, <u>Minghao Qiu</u>, <u>Jessica Li</u>, <u>Carlos F. Gould</u>, <u>Sam</u> <u>Heft-Neal</u> & <u>Michael Wara</u>



Wildfires are a growing issue in and around Ontario

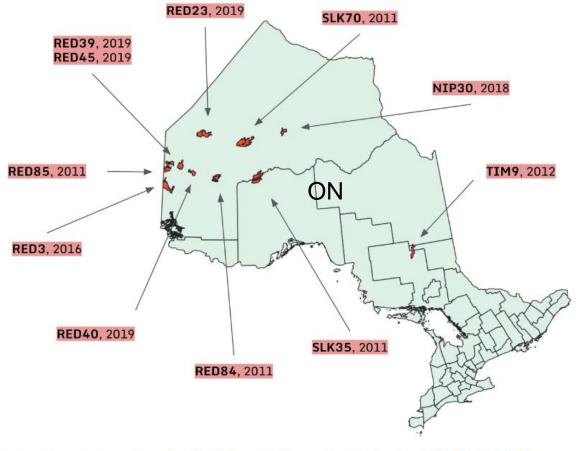
 While wildfires commonly occurred in western Canada, they have occurred in and around Ontario



Fire perimeters of selected large fires in Ontario, Manitoba, and Quebec (2010-2019)

Wildfires are a growing issue in and around Ontario

 Focusing on Ontario, most wildfires were in the Northwestern Ontario

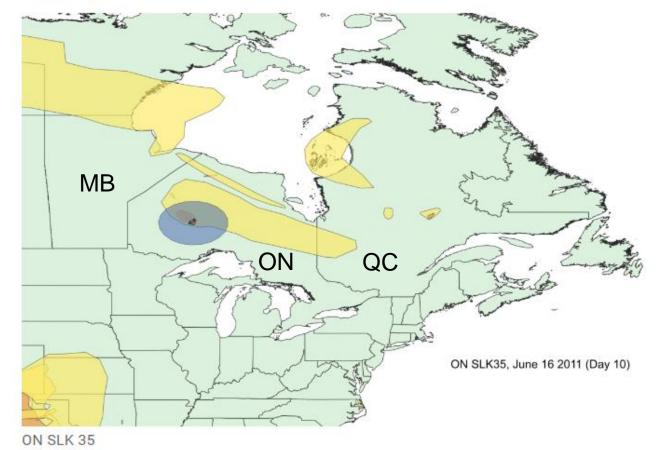


Fire perimeters of selected large fires in Ontario (2010-2019)


Wildfires are a growing issue in and around Ontario

- Focusing on Ontario, most wildfires were in the Northwestern Ontario
- Due to long distance and relatively modest intensity, the wildfire smoke has rarely substantially affect air quality in Ontario's large population centres

SLK 35



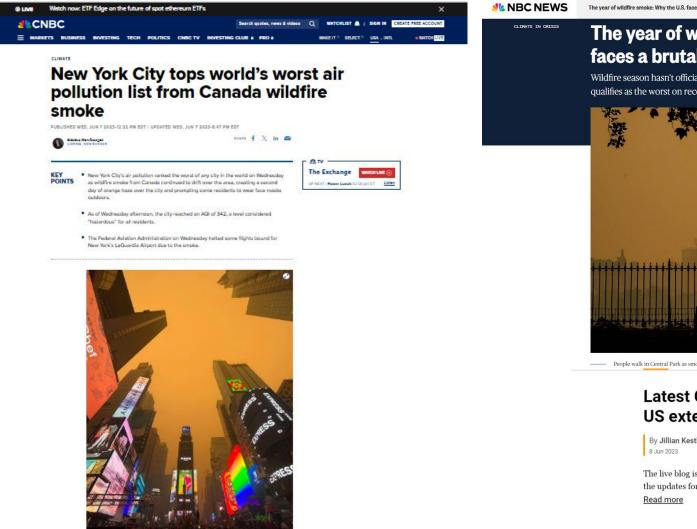
The unprecedented 2023 Wildfires significantly worsened air quality in Ontario's population centres



Hazy skies seen as The Weather Network meteorologist Mark Robinson reported live from Canada's capital in June 2023.

Sources: https://www.cp24.com/news/toronto-air-quality-reaches-high-risk-level-due-to-ontario-quebec-wildfire-smoke-1.6430862?cache=yes; https://www.theweathernetwork.com/en/news/weather/severe/2023-year-in-review-ontario-wildfires-and-smoke

Also affected major cities in the U.S.



A smokey haze bla

Northeastern U.S.

niato Times Square in New York City as smoke from Canada's wildfires moves down the

The year of wildfire smoke: Why the U.S. faces a brutal season

SHARE & SAVE - f 💥 🔤 🚥

 $\langle \langle \rangle$

The year of wildfire smoke: Why the U.S. faces a brutal season

Wildfire season hasn't officially started in the U.S., but a Stanford analysis found it already qualifies as the worst on record by smoke exposure per person.



DLIVE Q

Latest Canada wildfire updates: US extends air quality alerts

By Jillian Kestler-D'Amours and Brian Osgood

The live blog is now closed. Thank you for joining us. Here are the updates for June 8:



A person wearing a protective face mask walks in Washington, DC as the US Capitol building is seen shrouded in haze and smoke. June 8 [Amanda Andrade-Rhoades/Reuters

Sources: https://www.cnbc.com/2023/06/07/canadian-wildfire-smoke-nyc-residents-urged-to-stay-inside.html; https://www.nbcnews.com/science/environment/year-wildfire-15 smoke-us-faces-brutal-season-rcna92453; https://www.aljazeera.com/news/liveblog/2023/6/8/canada-wildfires-live-smoky-haze-spreads-across-us-cities



Canadian Wildfire Smoke and Asthma Syndrome Emergency Department Visits in New York City

Kai Chen, PhD¹; Yiqun Ma, MPhil¹; Michelle L. Bell, PhD²; <u>et al</u>

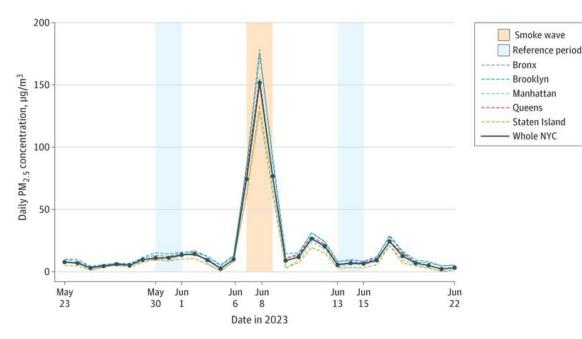


Table. Asthma Syndrome ED Visits by Age Groups and Boroughs in New York City Before, During, and After the Wildfire Smoke Wave in June 2023^a

	Population	No. of ED visits			
		Before smoke wave (May 30-June 1)	Smoke wave (June 6-8)	After smoke wave (June 13-15)	– IRR (95% CI)
New York City					
All age groups	8 335 897	523	783	566	1.44 (1.31-1.58)
Age 0-4 y	516 826	19	28	31	1.12 (0.71-1.78)
Age 5-17 y	1 225 377	87	112	83	1.32 (1.04-1.67)
Age 18-64 y	5 334 974	344	562	394	1.52 (1.36-1.70)
Age ≥65 y	1 258 720	73	81	58	1.24 (0.94-1.63)
lorough					
Bronx	1 379 946	146	215	156	1.42 (1.20-1.70)
Brooklyn	2 590 516	173	247	192	1.35 (1.15-1.59)
Manhattan	1 596 273	97	138	93	1.45 (1.17-1.81)
Queens	2 278 029	69	128	89	1.62 (1.28-2.05)
Staten Island	491 133	13	25	6	2.63 (1.45-4.78)

Abbreviations: ED, emergency department; IRR, incidence rate ratio.

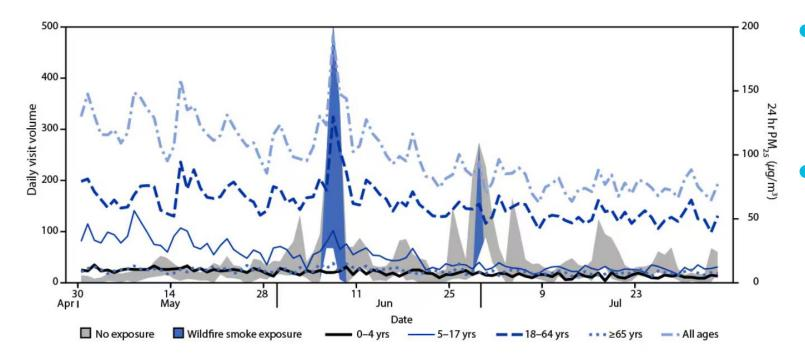
^a The New York City (New York, New York) population in total and for each age group and each borough is assumed to have remained the same before, during, and after the smoke wave in June 2023. Borough-specific IRRs were not adjusted for age. Morbidity and Mortality Weekly Report (MMWR)

Asthma-Associated Emergency Department Visits During the Canadian Wildfire Smoke Episodes — United States, April– August 2023

Weekly / August 25, 2023 / 72(34);926-932

<u>Print</u>

Cristin E. McArdle, PhD^{1,2}; Tia C. Dowling, MPhil^{2,3}; Kelly Carey, MPH⁴; Jourdan DeVies, MS⁴; Dylan Johns, MS^{4,5}; Abigail L. Gates, MSPH⁴; Zachary Stein, MPH⁴; Katharina L. van Santen, MSPH^{4,5}; Lakshmi Radhakrishnan, MPH⁴; Aaron Kite-Powell, MS⁴; Karl Soetebier, MAPW⁴; Jason D. Sacks, MPH⁶; Kanta Sircar, PhD²; Kathleen P. Hartnett, PhD⁴; Maria C. Mirabelli, PhD² (<u>VIEW AUTHOR AFFILIATIONS</u>)



In New Jersey and New York, 364 excess visits during June 6-8, 2023

Q

Search

Overall an 17% increase in asthma ED visits than expected

Why studying the health impact of 2023 wildfire smoke exposure in Ontario?

- Given evidence on wildfire smoke exposure on asthma ED visits in the U.S., it is of great interest whether a similar impact occurred in Ontario
- It is also important to know whether other health outcomes (*esp.*, cardiovascular) were affected by high level of wildfire smoke exposure
- The 2023 wildfire season in Ontario comprised 2 unprecedented major wildfire episodes (~3 weeks apart), providing a unique opportunity to characterize difference (if any) in the health impacts
- Finally, we aimed to close the gap between association and causation (through epidemiological triangulation)

Epidemiological triangulation

- Seek different study designs, data sources, and analytical approaches
 Examples: traditional cohort studies, natural experiments, randomized experiments
 - o Involve different assumptions (hence, different sources of potential biases)
 - May yield different findings (align with the Bradford Hill criteria of 'consistency')
 - Goal is strengthen confidence in causal inference (qualitative assessment)
- In contrast, systematic review approach seeks similar studies
 - Expected to see similar findings
 - Goal is to obtain a more precise estimate of an exposure (quantitative assessment)

Study design: 5 complementary approaches used

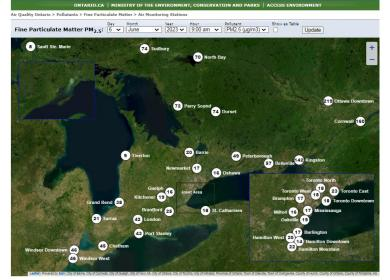
- Interrupted time-series study (a quasi-experiment design for evaluating a well-defined public policy or intervention)
- Case crossover study (a self-matched study design)
- Daily time-series study (a regression-based approach)
- Falsification analysis: a negative outcome control (noncardiorespiratory outcome) and a placebo test (year 2022)
- Visual analysis

Data sources: health outcome

- ACES (The Acute Care Enhanced Surveillance Application)
 - Ontario Syndromic Surveillance system developed by KFL&A Public Health
 - Timely (real-time monitoring triage registration records from EDs in Ontario)
 - Population representative (over 95% of Ontario's acute care hospitals)
 - A wide array of syndromes ascertained using validated algorithms
- NACRS (National Ambulatory Care Reporting System)
 - "Gold standard" acute care data (commonly used to study acute effects of many risk factors and healthcare utilizations)
 - However, a limitation is lag in data availability (delayed up to 6-12 months)

Data sources: exposure

- Air quality monitoring stations in ON (MOECP)
 - o "Gold standard" air quality measurement data
 - Timely (real-time monitoring air quality in Ontario)
 - Not specific to wildfires and not all PHUs have a station
- Wildfire smoke plume (NOAA HMS)
 - Satellite-based remote sensing data covering entire NA
 - Available daily, with smog plume intensity score (0: no, 1: light, 2: medium, 3: heavy)
 - Possible missingness due to cloud cover and difficult to differentiate vertical height of plumes

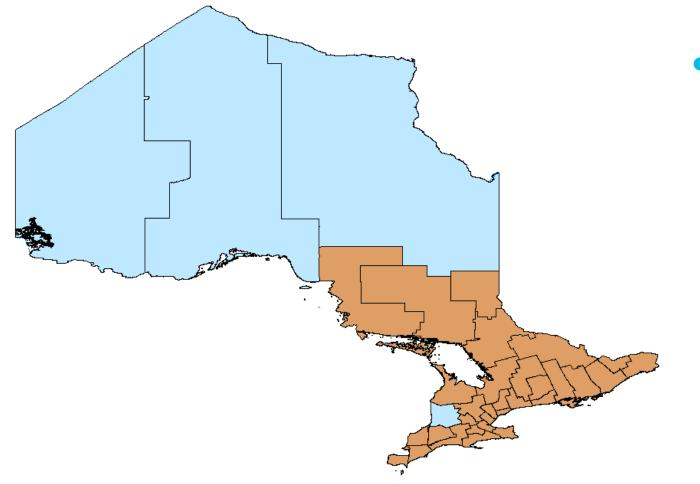


Hazard Mapping System Fire and Smoke Product Current Analysis



Source: https://www.airqualityontario.com/aqhi/locations.php?forecast_period=3; https://www.ospo.noaa.gov/Products/land/hms.html#maps

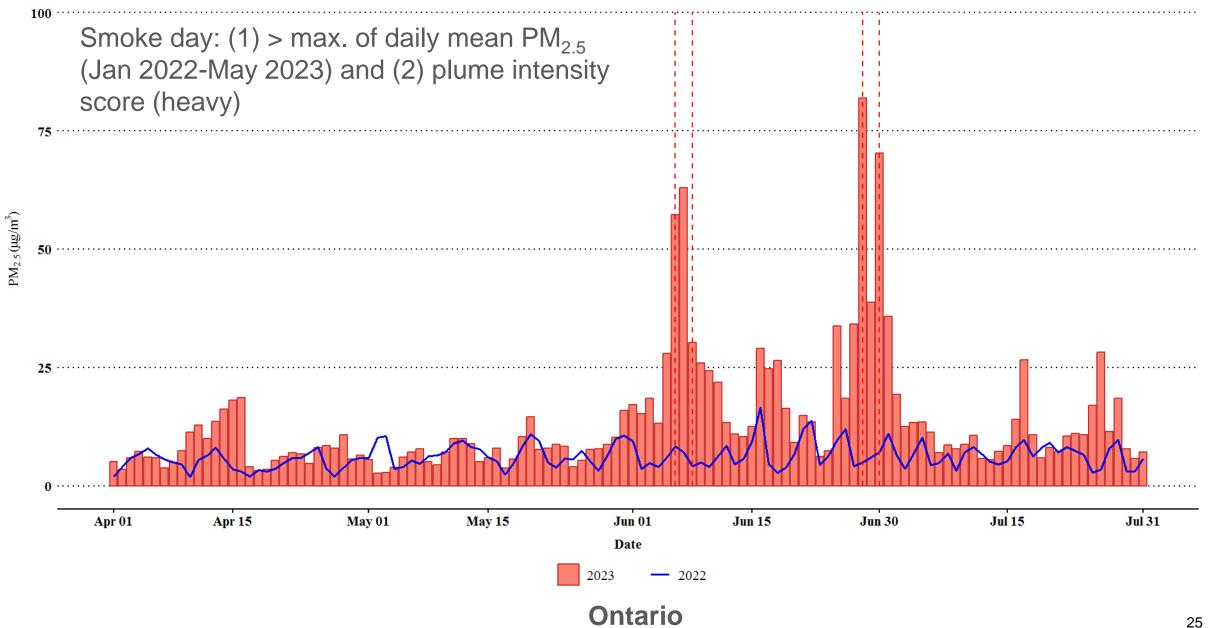
Study area: 29 Ontario Local Health Units

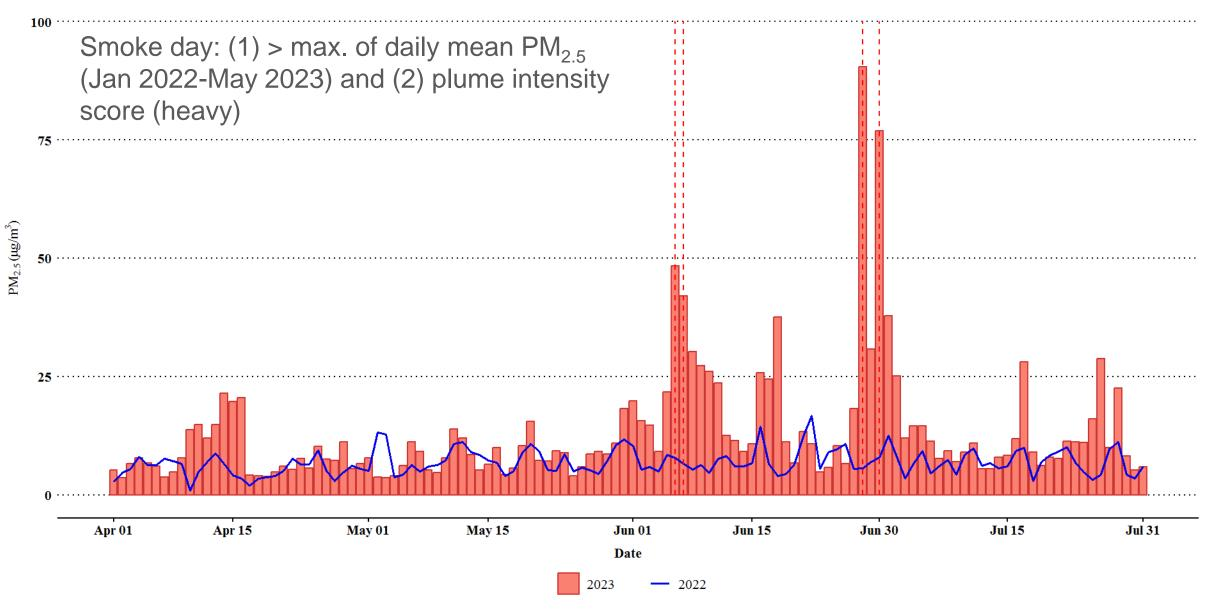


 ~97% of Ontario population

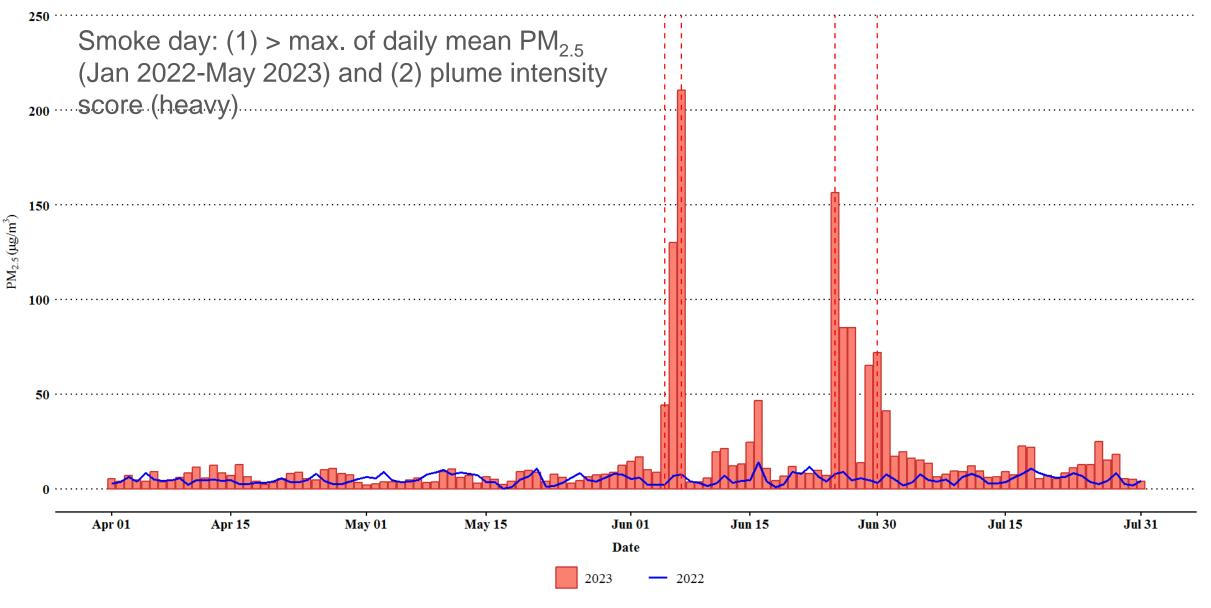
Statistical analysis

- Conditional Poisson regression (each of 29 PHUs as a stratum) with adjustment for confounding, overdispersion, and autocorrelation
- Key confounders included secular trend, seasonal effect, day-of-week effect, daily temperature, daily humidity, common co-pollutants (O₃ and NO₂), reported COVID-19 cases, and holidays
- Outcomes: asthma, other respiratory diseases, coronary heart disease, and non-respiratory and non-cardiovascular disease



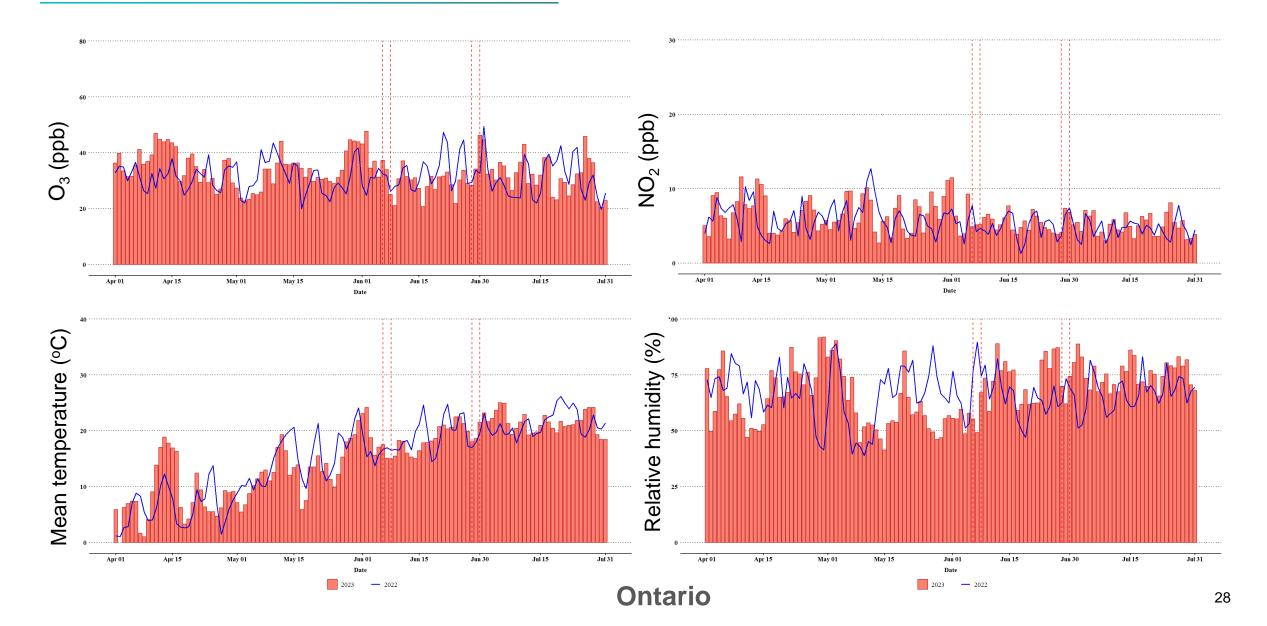


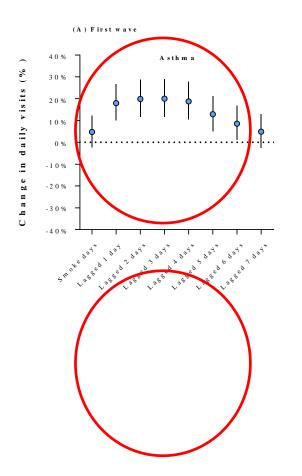
Toronto Public Health



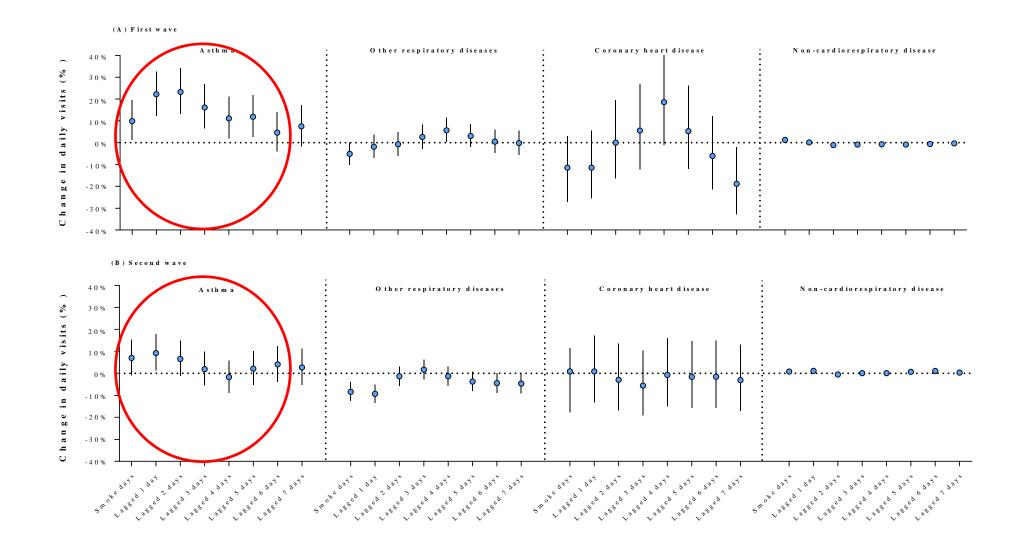
Ottawa Public Health

Selected confounders: O₃, NO₂, temp, rel. humidity



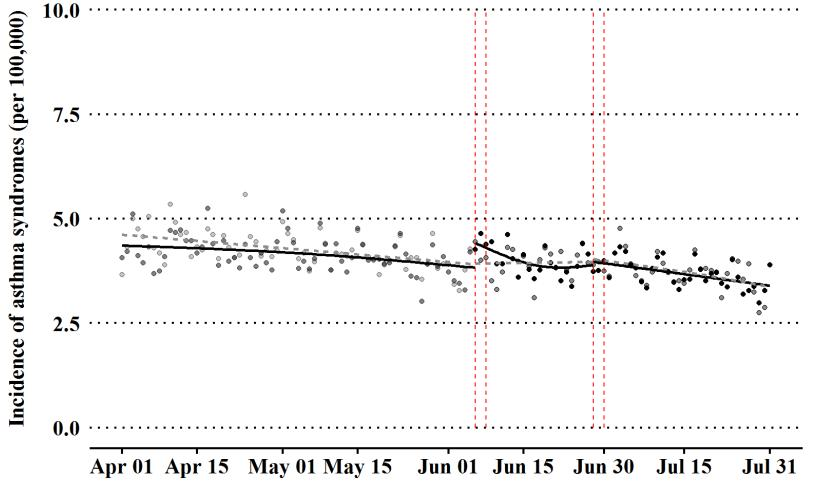


2023 Wildfire events and CIHIED visits



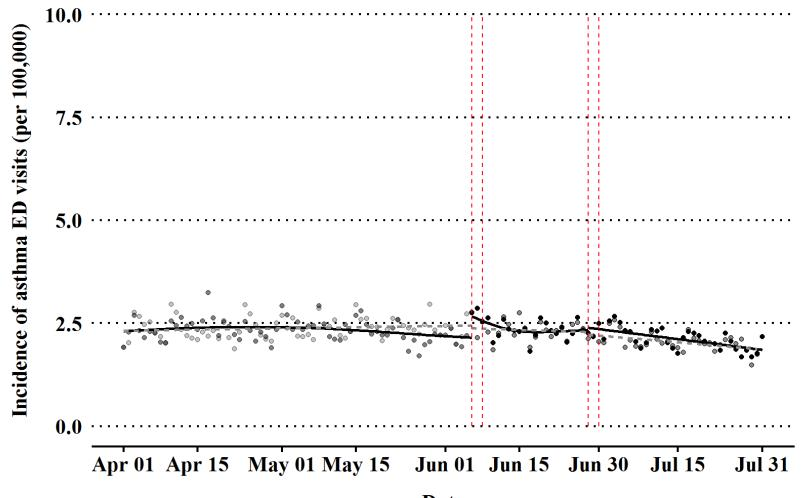


→ 2023 --- 2022





→ 2023 - -- 2022



Triangulation of evidence

Interrupted time- series study	9% to 23% increase in daily asthma ED visits during the 1 st wave (depending on lag and data source), but not in the 2 nd wave. No association found for other outcomes
Case crossover study	8% to 20% increase in daily asthma ED visits during the 1 st wave (depending on lag and data source), but not in the 2 nd wave. No clear evidence found for other outcomes
Traditional time- series study	2% to 11% increase in asthma ED visits on days classified with "heavy" smoke plume compared to days with no plume (depending on lag and data source). No clear evidence for other outcomes
Falsification analysis	(1) non-cardiorespiratory-related ED visits: null effect and (2) placebo test (using year 2022): null effect on all outcomes
Visual analysis	Visual jump in daily incidence of asthma ED visits at the 1 st wave, but not at the 2 nd wave. No clear jump found for other outcomes

In summary

- Ambient air pollution is an ongoing public health issue in Canada; the 2023 wildfire season exacerbated this impact
- Exposure to the 2023 wildfire smoke was causally linked to a significant increase in asthma-related ED visits in Ontario

• Daily visits jumped up to 23%, lagged by 1 day, and peaked on day 2 or 3

- There was a sharp increase in asthma ED visits following the 1st wave of wildfires, but not with the 2nd wave
- Comparable findings between syndromic ED visits and CIHI ED visits, supporting the utility of syndromic data for (real-time) wildfire surveillance

Next steps

- Long-term effect of exposure to wildfire smoke
- Vulnerability and environmental justice

In the context of wildfires and public health

What additional research evidence are you seeking to support your work in protecting public health in Ontario?

Acknowledgements

- JinHee Kim, John Wang, and Elaina MacIntyre (Public Health Ontario)
- Allison Maier, Nancy Slipp, and Adam Van Dijk (KFL&A Public Health)
- Yushan Su (MOECP)
- Jay Kaufman (McGill University)
- Tarik Benmarhnia and Chen Chen (University of California, San Diego)

Merci

Thank you