

To view an archived recording of this presentation please click the following link:

https://youtu.be/zberoDd5LWw

Please scroll down this file to view a copy of the slides from the session.

#### **Disclaimer**

This document was created by its author and/or external organization. It has been published on the Public Health Ontario (PHO) website for public use as outlined in our Website Terms of Use. PHO is not the owner of this content. Any application or use of the information in this document is the responsibility of the user. PHO assumes no liability resulting from any such application or use.




#### **Exploring Social Environments For Health**

Andrea Bodkin, Senior Program Specialist, Health Promotion

Health Promotion, Chronic Disease and Injury Prevention, Public Health Ontario

January 13, 2025



#### **Social Environments for Health**

Webinar 1: Exploring social environments for health

Webinar 2: Stories from the Field

Webinar 3: Social Prescribing for Health Equity





#### **FOCUS ON**

#### Social Environments for Health



Published: September 2024


# **Learning Objectives**

- Describe the impacts of social environments on health

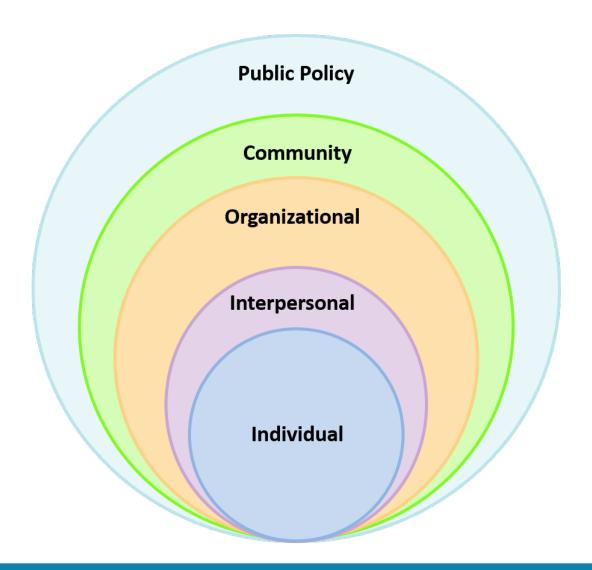
- Understand healthy social environments and their domains
- 0

Identify opportunities to build healthy social environments at the local level

# **Background**



#### What Influences Health? The Socio-Environmental Model<sup>1</sup>



#### **Interpersonal Level**

- Formal and informal
- Social networks and social support systems
- Family, friends, neighbours, contacts and acquaintances

# **Looking at the Evidence**



What does the concept of healthy social environments include, and what are the applications for local public health?

#### **Included Papers**

#### Type

- 4 data analyses
- 4 literature reviews
- 4 primary studies
- 1 website
- 1 report chapter
- 1 model
- 1 framework

#### Topic

- Social Environment (n=2)
- How the social environment impacts:
  - Physical activity (n=7)
  - Neighbourhoods and healthy communities

10

- Health "disadvantage"
- Older adult mobility
- Cardiovascular health
- Adolescent sexual behaviours
- Urban and rural health

PublicHealthOntario.ca PublicHealthOntario.ca

#### **What Are Social Environments?**





The social environment is the underlying social, cultural and economic context within which we live, work and play. It includes all the interpersonal elements of our environments and encompasses all of the structures and processes we create, relationships we have and actions we take to organize and improve our lives. The social environment influences and is influenced by individuals' relationships and interactions with other humans, with their communities, with the physical environment, with organized systems (public and private), and with the policies we create to order our lives. The social environment is present at multiple levels, is people and relationship-centered, is comprised of multiple interconnected features, and is influenced by power relations.<sup>4</sup>

#### **Domains of the Social Environment**



#### **Social Cohesion**

Description<sup>2,6,8,9,12</sup>

Sense of belonging in the community; the extent to which the neighbourhood is socially connected and shares social norms.

#### Measurement Tools<sup>4,8,19</sup>

- Collective Efficacy Scale, Sampson et al. 1997
- HALStudy, Clark & Scott 2013
- GoWell study, Sawyer et al. 2017

### **Social Support**

Description<sup>2,8,9,12</sup>

The interpersonal relationships and social interactions in ones' life from family, friends, neighbours, and peers.

#### Measurement Scales/Tools<sup>7,20-23</sup>

- Duke Social Support Scale (DCCC-11),
   cited in Kepper et al. 2019
- Social Provisions Scale, Motl et al. 2014
- Family and Friend Support for Exercise Habits Scale, Sallis et al. 1987
- Six Item Emotional Support Index, cited in Kepper et al. 2019
- Tangible Social Support Scale, Anderson et al. 2015

## **Safety**

Description<sup>6,7,11</sup>

General sense of personal, community and neighbourhood safety.

#### Measurement Scales/Tools<sup>24-27</sup>

- Neighbourhood Environment Walkability Survey (NEWS), Saelens & Sallis, 2022.
- Environmental Module of International Physical Activity Prevalence Study (IPAQ-E), IPS 2002
- Neighbourhood Environment Scale, cited in Kepper et al. 2019
- Physical Activity Neighborhood
   Environment Survey (PANES), Sallis et al.
   2010

#### **Social Networks**

Description<sup>7,10-12,15</sup>

Relationships and interactions with family, friends, neighbours, and within your neighbourhood.

#### Measures<sup>10,12</sup>

- Frequency of meeting with neighbours, family members, and friends, Lee et al. 2020
- Number of days in the past month that you engaged in different actions with neighbours, Child et al. 2015

#### **Social Engagement**

Description<sup>10,18</sup>

Participation in social events, cultural, arts and entertainment activities, religious and charitable activities

#### Measures<sup>5,18</sup>

- Participation in monthly social activities, Lee et al. 2020
- Number of cultural, arts and entertainment institutions, Zhang et al. 2019

#### **Neighbourhood Characteristics**

Description<sup>2,4</sup>

 Physical space or "place" of the neighbourhood

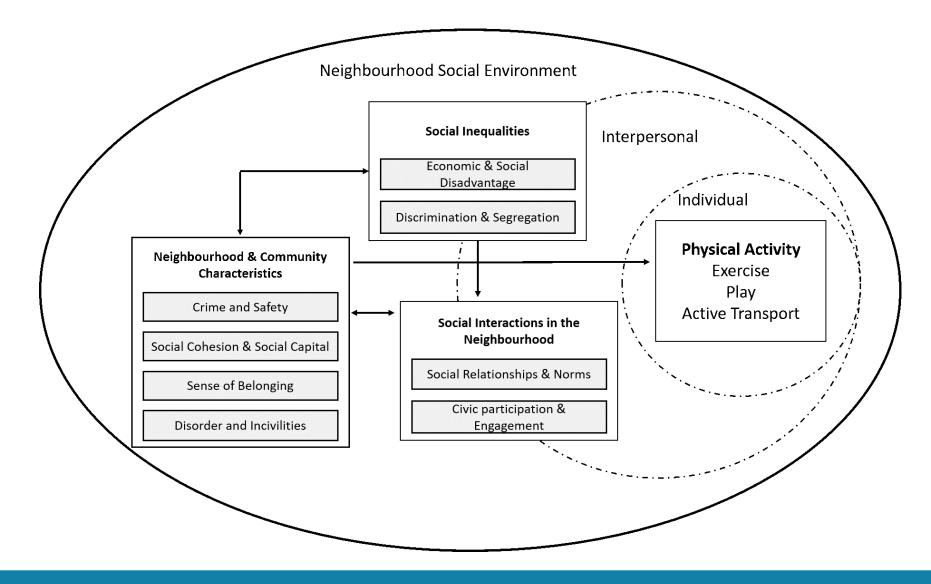
#### Measures<sup>11</sup>

- Canadian Marginalization Index, cited in Singh et al. 2023
- Canadian Well-being Index, cited in Singh et al. 2023

## **Models and Frameworks for Building Healthy Social Environments**



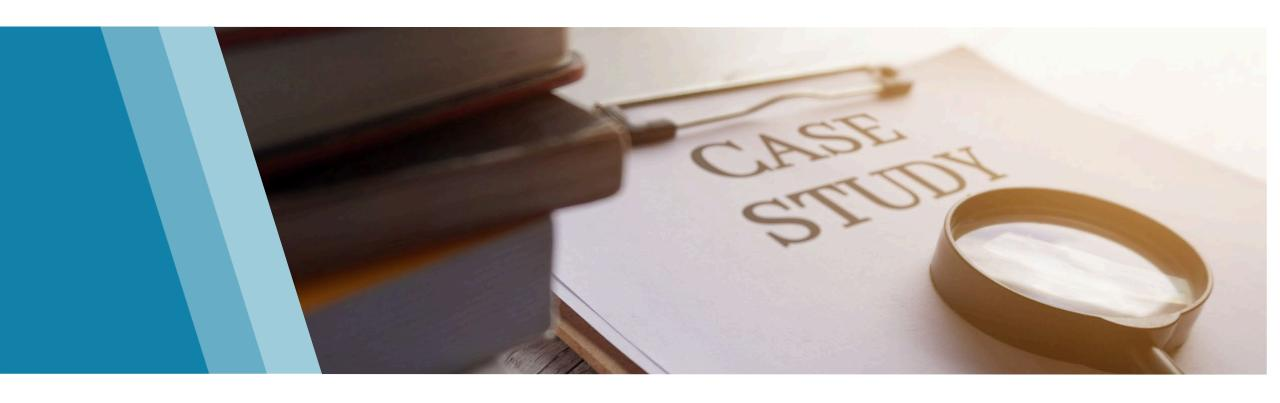
# Conceptual framework for how the neighbourhood social environment is related to individual level physical activity<sup>7</sup>



#### **Healthy Social Environments Framework<sup>4</sup>**



#### **Case Studies**



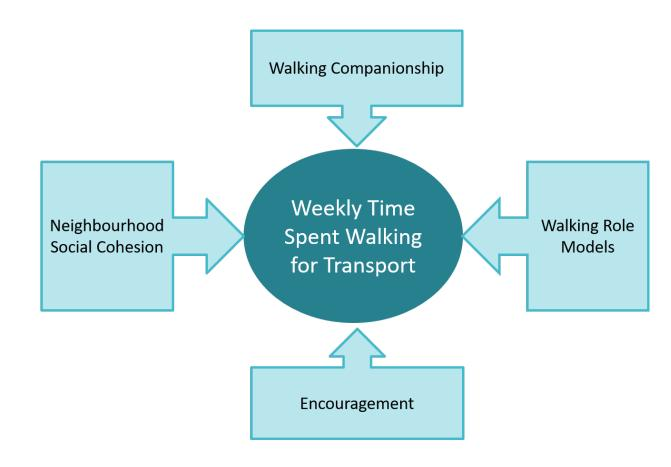
#### **Sumner County On The Move!**

- Community-based program that used strategies for mobilizing, supporting, and reinforcing existing social networks to increase walking in Sumner County, South Carolina.
- 59 walking groups formed.
- Significant increases in goal-setting and social support for physical activity.
- No significant changes in physical activity levels.



### Hamilton Active Living Study (HALStudy)<sup>9</sup>

Conducted to learn about people's participation in physical activity and the barriers that prevent them from participating in more physical activity.



# Q&A





#### References 1 of 3

- 1. McLeroy KR, Bibeau D, Steckler A, Glanz K. An ecological perspective on health promotion programs. Health Educ Q. 1988;15(4):351-77. Available from: https://doi.org/10.1177/109019818801500401
- 2. McNeill LH, Kreuter MW, Subramanian SV. Social environment and physical activity: a review of concepts and evidence. Soc Sci Med. 2006;63(4):1011-22. https://doi.org/10.1016/j.socscimed.2006.03.012
- 3. Yen IH, Syme SL. The social environment and health: a discussion of the epidemiologic literature. Annu Rev Public Health. 1999;20:287-308. Available from: <a href="https://doi.org/10.1146/annurev.publhealth.20.1.287">https://doi.org/10.1146/annurev.publhealth.20.1.287</a>
- 4. BC Centres for Disease Control. Healthy social environments framework [Internet]. Victoria, BC: BC Healthy Communities; 2020 [cited 2024 May 31]. Available from: <a href="https://bchealthycommunities.ca/index.php/2024/04/16/healthy-social-environments-framework/">https://bchealthycommunities.ca/index.php/2024/04/16/healthy-social-environments-framework/</a>
- 5. Natural Resources Canada. Quality of life social environment indicator: quality of life data and mapping notes [Internet]. Atlas of Canada, 6<sup>th</sup> ed. [archived]. Ottawa, ON: Government of Canada; 2017 [cited 2024 Jul 31]. Available from: <a href="https://open.canada.ca/data/en/dataset/ef19f261-8893-11e0-a481-6cf049291510">https://open.canada.ca/data/en/dataset/ef19f261-8893-11e0-a481-6cf049291510</a>
- 6. Wang Y, Steenbergen B, van der Krabben E, Kooij H-J, Raaphorst K, Hoekman R. The impact of the built environment and social environment on physical activity: a scoping review. Int J Environ Res Public Health. 2023;20(12):6189. Available from: <a href="https://doi.org/10.3390/ijerph20126189">https://doi.org/10.3390/ijerph20126189</a>
- 7. Kepper MM, Myers CA, Denstel KD, Hunter RF, Guan W, Broyles ST. The neighborhood social environment and physical activity: a systematic scoping review. Int J Behav Nutr Phys Act. 2019;16(1):124. Available from: <a href="https://doi.org/10.1186/s12966-019-0873-7">https://doi.org/10.1186/s12966-019-0873-7</a>
- 8. Sawyer ADM, Jones R, Ucci M, Smith L, Kearns A, Fisher A. Cross-sectional interactions between quality of the physical and social environment and self-reported physical activity in adults living in income-deprived communities. PLoS ONE. 2017;12(12):e0188962. Available from: <a href="https://doi.org/10.1371/journal.pone.0188962">https://doi.org/10.1371/journal.pone.0188962</a>
- 9. Clark AF, Scott DM. Does the social environment influence active travel? An investigation of walking in Hamilton, Canada. J Transp Geog. 2013;31:278-85. Available from: <a href="https://doi.org/10.1016/j.jtrangeo.2013.06.005">https://doi.org/10.1016/j.jtrangeo.2013.06.005</a>
- 10. Lee JH, Lee YS, Yun JM. Factors associated with physical activity in older adults by region: based on the 2017 Community Health Survey. J Korean Acad Community Health Nurs. 2020;31(Suppl):563-76. Available from: https://doi.org/10.12799/jkachn.2020.31.S.563

#### References 2 of 3

- 11. Timperio A, Reid J, Veitch J. Playability: built and social environment features that promote physical activity within children. Curr Obes Rep. 2015;4(4):460-76. Available from: https://doi.org/10.1007/s13679-015-0178-3
- 12. Child ST, Schoffman DE, Kaczynski AT, Forthofer M, Wilcox S, Baruth M. Neighborhood attributes associated with the social environment. Am J Health Promot. 2016;30(8):634-7. Available from: <a href="https://doi.org/10.4278/ajhp.140307-arb-99">https://doi.org/10.4278/ajhp.140307-arb-99</a>
- Healthy Homes Healthy Communities. Social environment [Internet]. Edmonton, AB: University Alberta, School of Public Health, Centre for Healthy Communities; 2021 [cited 2024 May 31]. Available from <a href="https://healthycommunitiesathome.ca/social-environment/">https://healthycommunitiesathome.ca/social-environment/</a>
- 14. National Research Council, Institute of Medicine, Woolf SH, Aron L, editors. Health in international perspective: shorter lives, poorer health. Washington, DC: National Academies Press; 2013. Chapter 7: physical and social environmental factors. Available from: <a href="https://www.ncbi.nlm.nih.gov/books/NBK154491/">https://www.ncbi.nlm.nih.gov/books/NBK154491/</a>
- 15. Hanson HM, Ashe MC, McKay HA, Winters M. Intersection between the built and social environments and older adults' mobility: an evidence review. Vancouver, BC: National Collaborating Centre for Environmental Health; 2012. Available from:

  <a href="https://www.ncceh.ca/sites/default/files/Built\_and\_Social Environments Older Adults Nov 2012.pdf">https://www.ncceh.ca/sites/default/files/Built\_and\_Social Environments Older Adults Nov 2012.pdf</a>
- Singh SS, Stranges S, Wilk P, Tang ASL, Frisbee SJ. Influence of the social environment on ideal cardiovascular health. J Am Heart Assoc. 2023;12(4):e026790. Available from: <a href="https://doi.org/10.1161/jaha.122.026790">https://doi.org/10.1161/jaha.122.026790</a>
- 17. Minnis AM, Browne EN, Chavez M, McGlone L, Raymond-Flesch M, Auerswald C. Neighborhood social environment associations with initiation of sexual activity in early and middle adolescence: opportunities for promoting positive sexual health outcomes. J Adolesc Health. 2020;66(2, Supplement):S113-S4. Available from: https://doi.org/10.1016/j.jadohealth.2019.11.227
- Zhang X, Warner ME, Wethington E. Can age-friendly planning promote equity in community health across the rural-urban divide in the U.S.? Int J Environ Res Public Health. 2020;17(4). Available from: <a href="https://doi.org/10.3390%2Fijerph17041275">https://doi.org/10.3390%2Fijerph17041275</a>
- 19. Sampson RJ, Raudenbush SW, Earls F. Neighborhoods and violent crime: a multilevel study of collective efficacy. Science. 1997;277(5328):918-24. Available from: <a href="https://doi.org/10.1126/science.277.5328.918">https://doi.org/10.1126/science.277.5328.918</a>

#### References 3 of 3

- 20. Motl RW, Dishman RK, Saunders RP, Dowda M, Pate RR. Measuring social provisions for physical activity among adolescent Black and white girls. Educ Psychol Measurement. 2004;64(4):682-706. Available from: <a href="https://doi.org/10.1177/0013164404263880">https://doi.org/10.1177/0013164404263880</a>
- 21. Soltero EG, Hernandez DC, O'Connor DP, Lee RE. Does social support mediate the relationship among neighborhood disadvantage, incivilities, crime and physical activity? Prev Med. 2015;72:44-9. Available from: <a href="https://doi.org/10.1016/j.ypmed.2014.12.030">https://doi.org/10.1016/j.ypmed.2014.12.030</a>
- Barnett E, Casper M. A definition of "social environment". Am J Public Health. 2001;91(3):465. Available from: <a href="https://doi.org/10.2105%2Fajph.91.3.465a">https://doi.org/10.2105%2Fajph.91.3.465a</a>
- Andersen L, Gustat J, Becker AB. The relationship between the social environment and lifestyle-related physical activity in a low-income African American inner-city southern neighborhood. J Commun Health. 2015;40(5): 967-74. Available from: <a href="http://dx.doi.org/10.1007/s10900-015-0019-z">http://dx.doi.org/10.1007/s10900-015-0019-z</a>
- 24. Saelens BE, Sallis JF. Neighborhood Environment Walkability Survey (NEWS) & Neighborhood Environment Walkability Survey Abbreviated (NEWS-A) [Internet]. La Jolla, CA: Active Living Research; 2002 [cited 2024 Dec 17]. Available from: <a href="https://activelivingresearch.org/neighborhood-environment-walkability-survey-news-neighborhood-environment-walkability-survey-news-neighborhood-environment-walkability-survey-%E2%80%93">https://activelivingresearch.org/neighborhood-environment-walkability-survey-news-neighborhood-environment-walkability-survey-%E2%80%93</a>
- 25. International Physical Activity Prevalence Study (IPS): IPAQ-environmental-module. San Diego, CA: IPS Group; 2002.
- Craig CL, Marshall AL, Sjöström M, Bauman AE, Booth ML, Answorth BE, et al. International physical activity questionnaire: 12-country reliability and validity. Med Sci Sports Exercise. 2003:35(8):1381-95. Available from: https://doi.org/10.1249/01.MSS.0000078924.61453.FB
- 27. Sallis JF, Kerr J, Carlson JA, Norman GJ, Saelens BE, Durant N, et al. Evaluating a brief self-report measure of neighborhood environments for physical activity research and surveillance: Physical Activity Neighborhood Environment Scale (PANES). J Phys Act Health. 2010;7(4):533-40. Available from: <a href="https://doi.org/10.1123/jpah.7.4.533">https://doi.org/10.1123/jpah.7.4.533</a>
- Forthofer M, Wilcox S, Kinnard D, Hutto B, Sharpe PA. Sumter County on the move! Evaluation of a walking group intervention to promote physical activity within existing social networks. J Phys Act Health. 2018:1-7. Available from: <a href="https://doi.org/10.1123/jpah.2017-0603">https://doi.org/10.1123/jpah.2017-0603</a>

#### For More Information About This Presentation, Contact:

Andrea Bodkin

Senior Program Specialist, Health Promotion

andrea.bodkin@oahpp.ca

Public Health Ontario keeps Ontarians safe and healthy. Find out more at **PublicHealthOntario.ca** 

