

ENHANCED EPIDEMIOLOGICAL SUMMARY

(ARCHIVED) Myocarditis and Pericarditis Following Vaccination with COVID-19 mRNA Vaccines in Ontario: December 13, 2020 to November 21, 2021

Published: January 2022 Archived: December 2023

ARCHIVED DOCUMENT

This archived content is being made available for historical research and reference purposes only. The content is no longer being updated and it may not reflect current evidence or guidance.

Purpose

This report summarizes reports of myocarditis/pericarditis that have been reported as adverse events following immunization (AEFIs) in Ontario following the receipt of a COVID-19 mRNA vaccine. Data on Ontario-specific reporting rates of myocarditis/pericarditis following COVID-19 mRNA vaccines are presented.

The report includes AEFIs reported in the Public Health Case and Contact Management Solution (CCM) as of November 21, 2021 and vaccine doses administered up to and including November 21, 2021 extracted from the COVax_{ON} application (see technical notes for details on data sources). For a summary of all COVID-19 AEFIs and more details on Ontario's vaccine safety surveillance system, please see Public Health Ontario's COVID-19 AEFI weekly summary.1

Background

Post-marketing vaccine safety surveillance has identified reports of myocarditis (inflammation of the heart muscle) and pericarditis (inflammation of the lining around the heart) following COVID-19 mRNA vaccines (Pfizer-BioNTech Comirnaty and Moderna Spikevax COVID-19 vaccines). 2,3 These events occur more commonly after the second dose, within the week following vaccination (typically within 4-5 days), mainly in adolescents/young adults and more often in males than females.³ Several studies have suggested that there may also be mRNA vaccine product-specific differences in the reporting rates of myocarditis/pericarditis, in particular among younger individuals.⁴⁻⁹

In June 2021, Public Health Ontario (PHO) issued an Enhanced Surveillance Directive (ESD), requesting public health units (PHU) to prioritize the follow-up of myocarditis/pericarditis reports following COVID-(ARCHIVED) Myocarditis and Pericarditis Following Vaccination with COVID-19 mRNA Vaccines in Ontario: December 13, 2020 to November 21, 2021

19 mRNA vaccines and to notify PHO on the same day of PHU notification of the report. In addition to the start of enhanced surveillance for this event, there were concurrent COVID-19 vaccine program changes that began in June 2021 including: an acceleration of second dose administration that was facilitated by increased Moderna Spikevax COVID-19 vaccine supply, the increased use of mixed vaccine product schedules, an increase in the number of young adults and adolescents immunized, and a transition from a longer interval between first and second dose to shorter intervals as recommended in the vaccine product monographs (i.e., 21 or 28 days). These are important contextual factors for the interpretation of the data presented in this summary.

Although the risk of myocarditis/pericarditis following either COVID-19 mRNA vaccine remains rare¹⁰, Ontario announced a preferential recommendation on September 29, 2021 for the use of Pfizer-BioNTech Comirnaty COVID-19 vaccine in individuals aged 18-24 years based on an observed increase in myocarditis/pericarditis following vaccination with Moderna Spikevax COVID-19 vaccine compared to Pfizer-BioNTech Comirnaty COVID-19 vaccine in the 18-24 year old age group, particularly among males, from Ontario's vaccine safety data.¹¹ In December 2021, Ontario expanded this preferential recommendation to individuals 12 to 29 years of age to align with the <u>updated guidance</u> from the National Advisory Committee on Immunization (NACI).^{12,13} As of November 2021, several countries including Norway, Sweden and Finland, have issued similar guidance for the preferential use of Pfizer-Comirnaty COVID-19 vaccine in some age groups.¹⁴ Ontario continues to use Pfizer-BioNTech Comirnaty COVID-19 vaccine for adolescents aged 12-17 years (30 microgram (mcg) product) and children 5-11 years (10 mcg product) of age. Ontario <u>began the immunization program for 5-11 year olds</u> on November 23, 2021; therefore, this age group is not included in this report. Data on COVID-19 AEFIs reported in Ontario for the 5-11 year age group can be found in <u>Public Health Ontario's COVID-19 AEFI</u> weekly summary.¹

Ontario is continuing to monitor these events in collaboration with its partners and weekly updates can be found in PHO's <u>COVID-19 AEFI weekly summary</u> and on the Public Health Agency of Canada <u>website</u>. For more information on this topic please see <u>PHO's Focus On: Myocarditis and Pericarditis after COVID-19 mRNA Vaccines.¹⁵</u>

Highlights

- Between the start of the COVID-19 immunization program and November 21, 2021, there have been 423 reports of myocarditis/pericarditis in Ontario that met the Brighton Collaboration case definition levels of diagnostic certainty 1, 2 or 3 for myocarditis or pericarditis.^{16,17}
 - Among the 423 reports, 76.6% occurred in males and 70.4% occurred following second dose.
- The reporting rate of myocarditis/pericarditis was higher following the second dose of mRNA
 vaccine than after the first dose, particularly for those receiving the Moderna Spikevax COVID-19
 vaccine as the second dose of the series, regardless of the product received for the first dose
 (Tables 2a and 2b).
- The highest reporting rate of myocarditis/pericarditis was observed in males aged 18-24 years following the Moderna Spikevax COVID-19 vaccine as the second dose; the reporting rate in this

- age group following the Moderna Spikevax COVID-19 vaccine was 333.9 per million doses administered and the reporting rate following Pfizer-BioNTech Comirnaty COVID-19 vaccine as second dose was 72.5 per million doses administered.
- Similar patterns in reporting rates were observed when the analysis was restricted to individuals
 who received their first dose on or after June 1st, 2021, to account for enhanced awareness and
 surveillance of myocarditis/pericarditis that began in June and a number of other programmatic
 factors that occurred at that time.
- Myocarditis/pericarditis following COVID-19 mRNA vaccines remains a rare AEFI (defined by the Canadian Immunization Guide as occurring at frequency of 0.01% to less than 0.1%), ¹⁸ even among the age groups where the highest rates of this event have been observed.
- The National Advisory Committee on Immunization (NACI) continues to recommend vaccination
 with mRNA COVID-19 vaccines for adolescents and adults of all ages since the vaccines are
 highly effective at preventing symptomatic infection and severe outcomes (i.e., hospitalization,
 death) from severe acute respiratory syndrome coronavirus 2 (SARS-CoV-2) infection, which also
 includes an increased risk of developing myocarditis.^{10,19}

Summary of Findings

Characteristics of myocarditis/pericarditis reports following COVID-19 mRNA vaccines

- There have been 423 reports of myocarditis/pericarditis following receipt of COVID-19 mRNA vaccines in Ontario as of November 21, 2021 that met the Brighton Collaboration case definition levels of diagnostic certainty 1, 2 or 3 for myocarditis or pericarditis (<u>Table 1</u>). Among these:
 - 76.6% of all reports occurred in males
 - 70.4% of all reports occurred following second dose
 - The median time from vaccine administration to symptom onset was three days for those reports with known time to onset (n=420). Of those, 72.4% occurred within 7 days of vaccine administration (Figure 3).

Reporting rates of myocarditis/pericarditis following COVID-19 mRNA vaccines

- The reporting rate of myocarditis/pericarditis was higher following the second dose than after the first dose for both the Pfizer-BioNTech Comirnaty and Moderna Spikevax COVID-19 vaccines (<u>Tables 2a and 2b</u>).
 - The overall reporting rate of myocarditis/pericarditis following the Pfizer-BioNTech Comirnaty COVID-19 vaccine was 19.8 per million doses administered following second dose, compared to 11.7 per million doses following first dose.

- For the Moderna Spikevax COVID-19 vaccine, the overall reporting rate was 43.1 per million doses administered following second dose and 12.1 per million following first dose.
- The trend of higher reporting rates following second dose was most pronounced in the younger age groups.
- While reporting rates were lower, overall trends were similar when restricting outcomes to the subset of reports that met the Brighton Collaboration definition for myocarditis only (<u>Appendix C</u>).
- The reporting rate of myocarditis/pericarditis was highest for individuals aged 18-24 years following Moderna Spikevax COVID-19 vaccine as the second dose (Figure 4, Tables 2a and 2b).
 Following the 18-24 year age group, the highest reporting rates were in individuals aged 25-29 years following Moderna Spikevax COVID-19 vaccine as the second dose and in individuals aged 12-17 years following Pfizer-BioNTech Comirnaty COVID-19 vaccine as the second dose.
 - The reporting rate of myocarditis/pericarditis for males aged 18-24 years following Moderna Spikevax COVID-19 vaccine as the second dose was approximately 4.6 times higher than males in the same age group following Pfizer-BioNTech Comirnaty COVID-19 vaccine as the second dose (333.9 versus 72.5 reports per million doses administered, respectively).
 - This difference in the reporting rates persisted when the analysis was restricted to those AEFIs reported in individuals who received their first dose on or after June 1, 2021 to control for the period of enhanced surveillance (<u>Tables 3a and 3b</u>).

Program changes over time and impact on the reporting rates of myocarditis/pericarditis

- The number of reported events of myocarditis/pericarditis began to increase in early June of 2021. This period of time coincided with increased vaccine supply, administration of second doses, program expansion to younger age groups, and release of the ESD (Figures 1 and 2).
 - Further details on Ontario's vaccine roll-out over time, including by age, sex, dose number, and product can be found in <u>PHO's COVID-19 Vaccine Uptake and Program Impact in</u> <u>Ontario report</u>.²⁰
 - Although the ESD was activated on June 4, 2021, increased clinician and public awareness
 of myocarditis/pericarditis as a possible rare AEFI began prior to this date. We used June 1,
 2021 as a cut off to examine potential increases in reporting rates due to an increase in
 detection and/or stimulated reporting following heightened awareness of this issue and
 the ESD (Tables 3a and 3b).
- When restricting only to those AEFIs reported in individuals who received their first dose on or after June 1, 2021, the overall rates of myocarditis/pericarditis followed a similar pattern as for the full surveillance period (<u>Tables 2</u> and <u>3</u>).

- A difference in reporting rates between products continued to be observed for the group
 with the highest reporting rate of myocarditis/pericarditis, males aged 18-24 years
 following the second dose (314.6 versus 96.8 reports per million doses administered, for
 Moderna Spikevax and Pfizer-BioNTech Comirnaty COVID-19 vaccines respectively).
- Owing to a smaller number of AEFIs in the restricted analysis, many strata include small numbers of events (i.e., less than five). Thus, reporting rates presented in Tables 3a and 3b should be interpreted with caution.
- The preferential recommendation for the use of Pfizer-BioNTech Comirnaty COVID-19 vaccine in individuals aged 18-24 years was announced on September 29, 2021. The reporting rate of myocarditis/pericarditis in this age group was lower in the post-recommendation period (i.e., on or after September 29, 2021) compared to the reporting rate in the pre-recommendation period (i.e., between December 13, 2020 and September 28, 2021), especially after the second dose.
 - There were 127 reports of myocarditis/pericarditis in the 18-24 year age group who
 received the vaccination before September 29, 2021. Based on doses administered
 before September 29, 2021, the reporting rate of myocarditis/pericarditis was 22.7 and
 103.8 per million doses administered for first dose and second dose, respectively, for
 both mRNA products combined.
 - There were six reports of myocarditis/pericarditis in the 18-24 year age group who
 received the vaccination on or after September 29, 2021. Based on doses administered
 on or after September 29, 2021, the reporting rate of myocarditis/pericarditis was 21.4
 and 47.6 for first dose and second dose, respectively, for both mRNA vaccine products
 combined.

Table 1. Characteristics of myocarditis/pericarditis reports following COVID-19 mRNA vaccines: Ontario, December 13, 2020 to November 21, 2021

	After dose 1	After dose 2	Total
Total number of reports	125 (29.6%)	298 (70.4%)	423
Median age, years (range)	28 (12 – 80)	23 (11 – 89)	25 (11 – 89)
Age group (years) ¹			
12-17	26 (20.8%)	51 (17.1%)	77 (18.2%)
18-24	26 (20.8%)	107 (35.9%)	133 (31.4%)
25-29	19 (15.2%)	30 (10.1%)	49 (11.6%)
30-39	15 (12.0%)	48 (16.1%)	63 (14.9%)
40+	39 (31.2%)	61 (20.5%)	100 (23.6%)
Gender			
Male (%)	88 (70.4%)	236 (79.2%)	324 (76.6%)
Female (%)	37 (29.6%)	62 (20.8%)	99 (23.4%)
Median time to onset, days (range) ²	8 (0 – 68)	2 (0 – 73)	3 (0 – 73)
Vaccine product			
Pfizer-BioNTech Comirnaty COVID-19 vaccine	100 (80.0%)	144 (48.3%)	244 (57.7%)
Moderna Spikevax COVID-19 vaccine	25 (20.0%)	154 (51.7%)	179 (42.3%)
Clinical diagnosis			
Myocarditis	39 (31.2%)	106 (35.6%)	145 (34.3%)
Pericarditis	58 (46.4%)	70 (23.5%)	128 (30.3%)
Myopericarditis ³	28 (22.4%)	122 (40.9%)	150 (35.5%)
Healthcare Utilization/Outcome			
Emergency department visit	117 (93.6%)	288 (96.6%)	405 (95.7%)
In-patient hospitalization ⁴	68 (54.4%)	213 (71.5%)	281 (66.4%)
ICU admission	5 (4.0%)	15 (5.0%)	20 (4.7%)
Fatal	0	0	0

- 1. Age represents age at immunization. There was one report in an 11-year-old following dose 2. This individual was 11 years old at the time of immunization and turned 12 years of age by the end of 2021; as such, the individual was eligible and received the Pfizer-BioNTech Comirnaty COVID-19 vaccine (30 mcg product) as per the provincial program. This report is excluded from age group-specific number of reports and reporting rates.
- 2. Three reports with unknown time to onset were excluded from the calculation of median time to onset and range.
- 3. Includes "myocarditis/pericarditis" (n=3), myopericarditis (n=116) and perimyocarditis (n=31).
- 4. The proportion of individuals hospitalized was 78.6%, 31.3%, and 84.7% for myocarditis, pericarditis, and myopericarditis respectively.

Data source: CCM

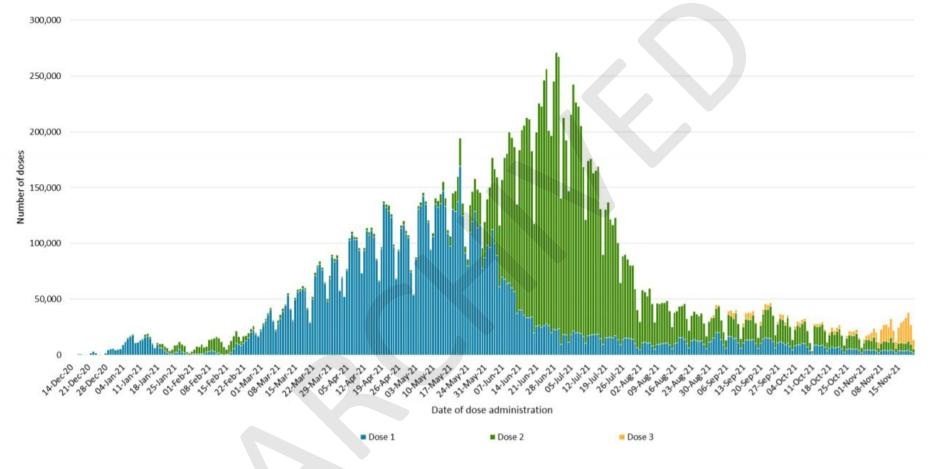


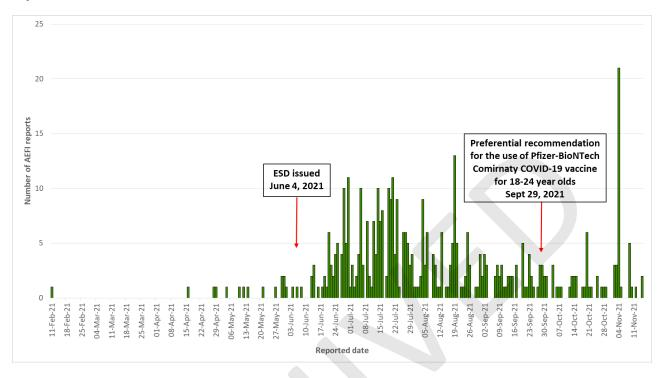
Figure 1. Number of COVID-19 vaccine doses administered in Ontario by dose number

Data source: COVaxon

Notes:

- 1. Counts for the number of doses administered in Ontario exclude doses administered out of province and from non-Ontario stock.
- 2. Doses numbers are maintained in reported counts. For example, if an individual received doses 1 and 2 out of province and a third dose in Ontario, the third doses is counted as a dose 3 administered in Ontario and the first two doses are not counted as they were administered out of province.

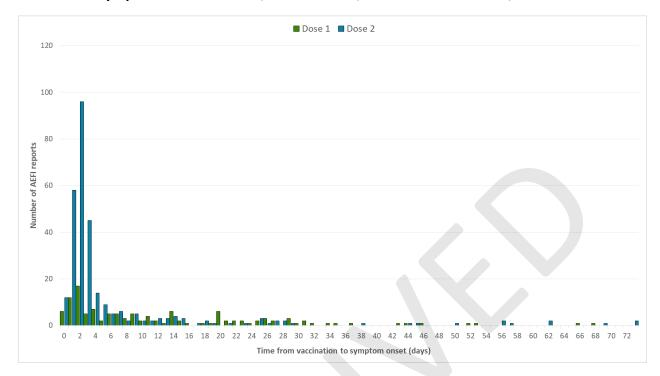
Figure 2. Myocarditis/pericarditis reports following any dose of COVID-19 mRNA vaccine by reported date: Ontario, December 13, 2020 to November 21, 2021



- 1. Public Health Ontario (PHO) issued an Enhanced Surveillance Directive (ESD) on June 4, 2021, requesting public health units to prioritize follow-up of any reports of myocarditis/pericarditis following COVID-19 mRNA vaccine and to notify PHO on the same day of PHU notification of the report.
- 2. Ontario announced a preferential recommendation on September 29, 2021 for the preferential use of Pfizer-BioNTech Comirnaty COVID-19 vaccine in individuals aged 18-24 years.
- 3. There was a bulk submission of reports on November 4, 2021 from a single public health unit, which increased the overall number of reports that were reported on November 4, 2021.

Data source: CCM

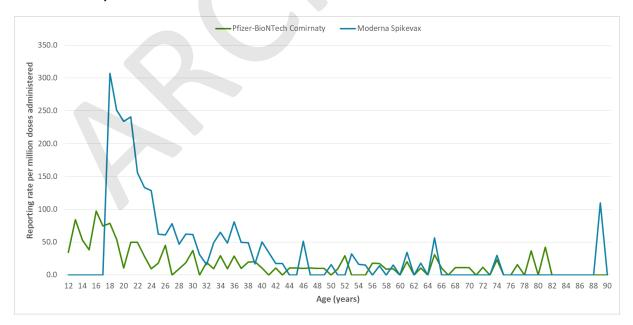
Figure 3. Myocarditis/pericarditis reports following COVID-19 mRNA vaccines by dose number and time to symptom onset: Ontario, December 13, 2020 to November 21, 2021



Notes: Excludes three reports with unknown time to onset.

Data source: CCM

Figure 4. Reporting rate of myocarditis/pericarditis per million doses administered by age and mRNA product following administration of second dose: Ontario, December 13, 2020 to November 21, 2021



Notes: No reports were received for individuals over the age of 90 years. There are no reports in individuals aged 12-17 years following receipt of Moderna Spikevax COVID-19 vaccine, as the Ontario adolescent program has exclusively used the Pfizer-BioNTech Comirnaty COVID-19 vaccine product.



Table 2a. Crude reporting rate of myocarditis/pericarditis per million doses administered following Pfizer-BioNTech Comirnaty COVID-19 vaccines by dose number, age, and gender: Ontario, December 13, 2020 to November 21, 2021 (n=244)

Age group (years)	All gender: All doses	All gender: Dose 1	All gender: Dose 2	Females: All doses	Females: Dose 1	Females: Dose 2	Males: All doses	Males: Dose 1	Males: Dose 2
12-17	46.5	30.7	63.3	17.3	16.9	17.7	75.0	44.1	107.5
18-24	30.7	24.7	38.9	8.8	11.3	5.8	52.7	38.0	72.5
25-29	18.3	18.6	18.4	9.4	5.7	14.5	27.5	31.5	22.6
30-39	13.3	9.8	18.3	10.4	7.3	14.6	16.6	12.4	22.4
40+	6.8	5.5	8.6	4.8	3.5	6.7	9.1	7.9	11.0
Total	15.1	11.7	19.8	7.5	6.3	9.4	23.7	17.8	31.5

- 1. Includes all reports, including reports with missing time to onset (i.e., no restriction on time to onset applied). Data used to calculate the reporting rates are available in Appendix A1.
- 2. Reporting rates for 'All doses' include the number of dose 3 administered in the denominator. Reporting rates for dose 3 are not presented as there were no events of myocarditis/pericarditis reported following dose 3.
- 3. Total reporting rate includes one report in the 5-11 age group following the receipt of Pfizer-BioNTech Comirnaty COVID-19 vaccine (30 mcg product) in an 11 year-old.

Table 2b. Crude reporting rate of myocarditis/pericarditis per million doses administered following Moderna Spikevax COVID-19 vaccines by dose number, age, and gender: Ontario, December 13, 2020 to November 21, 2021 (n=179)

Age group (years)	All gender: All doses	All gender: Dose 1	All gender: Dose 2	Females: All doses	Females: Dose 1	Females: Dose 2	Males: All doses	Males: Dose 1	Males: Dose 2
12-17	0.0	0.0	0.0	0.0	0.0	0.0	0.0	0.0	0.0
18-24	128.5	15.5	202.8	45.3	16.8	63.3	204.7	14.5	333.9
25-29	49.0	29.0	62.0	12.3	10.7	13.3	80.7	44.3	104.9
30-39	30.6	5.1	46.7	16.6	5.4	23.7	43.4	4.9	67.9
40+	10.8	10.7	11.2	5.5	8.0	4.4	16.3	13.6	18.1
Total	31.2	12.1	43.1	12.3	8.8	14.7	50.0	15.3	71.0

- 1. Includes all reports, including reports with missing time to onset (i.e., no restriction on time to onset applied). Data used to calculate the reporting rates are available in Appendix A2.
- 2. Reporting rates for 'All doses' include the number of dose 3 administered in the denominator. Reporting rates for dose 3 are not presented as there were no events of myocarditis/pericarditis reported following dose 3.
- 3. Total reporting rate includes one report in the 5-11 age group following the receipt of Pfizer-BioNTech Comirnaty COVID-19 vaccine (30 mcg product) in an 11 year-old.

Table 3a. Crude reporting rate of myocarditis/pericarditis per million doses administered following Pfizer-BioNTech Comirnaty COVID-19 vaccines by dose number, age, and gender among individuals who initiated their vaccination in the enhanced surveillance period: Ontario, June 1, 2021 to November 21, 2021 (n=125)

Age group (years)	All gender: All doses	All gender: Dose 1	All gender: Dose 2	Females: All doses	Females: Dose 1	Females: Dose 2	Males: All doses	Males: Dose 1	Males: Dose 2
12-17	50.7	35.5	66.9	19.9	21.0	18.7	79.8	49.3	112.5
18-24	43.0	29.4	60.3	16.7	18.1	15.1	64.1	38.5	96.8
25-29	22.9	22.4	23.5	9.2	0.0	20.6	34.4	41.1	26.0
30-39	18.1	15.2	21.9	17.3	13.3	22.2	19.0	16.9	21.6
40+	8.8	8.8	8.9	8.2	6.0	10.9	9.4	11.5	7.0
Total	28.2	21.2	36.6	14.2	12.2	16.5	41.1	29.4	55.1

- 1. Includes all reports, including reports with missing time to onset (i.e., no restriction on time to onset applied).

 Data used to calculate the reporting rates are available in Appendix B1.
- 2. Reporting rates for 'All doses' include the number of dose 3 administered in the denominator. Reporting rates for dose 3 are not presented as there were no events of myocarditis/pericarditis reported following dose 3.
- 3. Total reporting rate includes one report in the 5-11 age group following the receipt of Pfizer-BioNTech Comirnaty COVID-19 vaccine (30 mcg product) in an 11 year-old.

Table 3b. Crude reporting rate of myocarditis/pericarditis per million doses administered following Moderna Spikevax COVID-19 vaccines by dose number, age, and gender among individuals who initiated their vaccination in the enhanced surveillance period: Ontario, June 1, 2021 to November 21, 2021 (n=65)

Age group (years)	All gender: All doses	All gender: Dose 1	All gender: Dose 2	Females: All doses	Females: Dose 1	Females: Dose 2	Males: All doses	Males: Dose 1	Males: Dose 2
12-17	0.0	0.0	0.0	0.0	0.0	0.0	0.0	0.0	0.0
18-24	127.3	19.6	215.2	51.1	0.0	90.7	185.6	33.7	314.6
25-29	83.8	49.9	111.5	13.2	0.0	23.5	136.3	85.5	178.8
30-39	40.4	7.6	66.1	22.3	0.0	39.4	55.4	13.9	88.7
40+	18.8	30.9	8.0	9.2	19.5	0.0	26.9	40.2	14.8
Total	54.8	25.9	79.3	20.8	8.4	31.0	82.4	39.6	119.2

- 1. Includes all reports, including reports with missing time to onset (i.e., no restriction on time to onset applied). Data used to calculate the reporting rates are available in Appendix B2.
- 2. Reporting rates for 'All doses' include the number of dose 3 administered in the denominator. Reporting rates for dose 3 are not presented as there were no events of myocarditis/pericarditis reported following dose 3.
- 3. Total reporting rate includes one report in the 5-11 age group following the receipt of Pfizer-BioNTech Comirnaty COVID-19 vaccine (30 mcg product) in an 11 year-old.

Technical Notes

Data Sources

- The data for this report were based on:
 - AEFI information from the Public Health Case and Contact Management Solution (CCM) extracted on November 22, 2021 at approximately 9:00 a.m.
 - Doses administered data from Ontario Ministry of Health's COVax_{ON} application extracted on November 22 at approximately 7:00 a.m. Methodology used to calculate the number of doses administered is documented in PHO's COVID-19 Vaccine Uptake in Ontario report.²⁰

Data Caveats

- Data presented in this report only represent AEFIs reported to public health units and recorded in CCM. As a result, all counts will be subject to varying degrees of underreporting or stimulated reporting due to a variety of factors.
- CCM and COVax_{ON} are dynamic reporting systems which allow ongoing updates to data previously entered. As a result, data extracted from CCM and COVax_{ON} represent a snapshot at the time of data extraction and may differ from previous or subsequent reports.

Methods

- AEFI reports from CCM where the Disposition was reported as ENTERED IN ERROR, DOES NOT MEET DEFINITION or DUPLICATE – DO NOT USE, or any variation on these values have been excluded. AEFI reports from CCM where the Status was reported as MERGED-OBSOLETE have also been excluded.
- Reports of myocarditis/pericarditis were identified through keyword search on all AEFI reports
 following receipt of COVID-19 vaccines in Ontario in CCM for 'myocarditis' or 'pericarditis'. In
 addition, all AEFI reports with event reported as 'COVID-19 AESI: cardiovascular injury' and
 'COVID-19 AESI: myocarditis/pericarditis' have been reviewed.
- All identified reports of myocarditis or pericarditis were assessed using the Brighton
 Collaboration case definitions for myocarditis or pericarditis, as appropriate. This score is not a
 measure of severity but rather reflects the level of diagnostic certainty, with level 1 being the
 most highly specific for the condition.^{16,17}

- Reports of myocarditis or pericarditis included in this report are those that have a:
 - Diagnosis of myocarditis <u>and</u> meeting Brighton Collaboration level of diagnostic certainty 1 to 3 for myocarditis¹⁶ OR
 - Diagnosis of pericarditis <u>and</u> meeting the Brighton Collaboration level of diagnostic certainty 1 to 3 for pericarditis¹⁷ OR
 - Diagnosis of myopericarditis or perimyocarditis and meeting either the Brighton Collaboration levels 1 to 3 for myocarditis or pericarditis^{16,17}
- Reporting rates of myocarditis or pericarditis were calculated per million doses of COVID-19
 mRNA vaccine doses administered by age group, gender, dose number, and product type. All
 reports, including reports with missing time to onset (i.e., no restriction on time to onset
 applied), were included in the calculation of reporting rates.
- The calculation of reporting rates were repeated by restricting both the numerator and denominator to individuals who initiated their vaccination series on or after June 1, 2021, in order to account for any increase in AEFI reporting following the increased awareness resulting from media reports and the provincial ESD for myocarditis/pericarditis that began in June 2021.
- Data presented in Appendix C only include those reports that have a diagnosis of myocarditis, myopericarditis or perimyocarditis and meet the Brighton Collaboration levels 1 to 3 for myocarditis.

References

- Ontario Agency for Health Protection and Promotion (Public Health Ontario). Weekly summary:
 adverse events following immunization (AEFIs) for COVID-19 in Ontario: December 13, 2020 to
 November 21, 2021 [Internet]. Toronto, ON: Queen's Printer for Ontario; 2021 [cited 2021 Dec 01].
 Available from: https://www.publichealthontario.ca/-/media/documents/ncov/epi/covid-19-aefi-report.pdf?la=en
- World Health Organization. COVID-19 subcommittee of the WHO Global Advisory Committee on Vaccine Safety (GACVS) reviews cases of mild myocarditis reported with COVID-19 mRNA vaccines [Internet]. Geneva: World Health Organization; 2021 [cited 2021 Oct 01]. Available from: https://www.who.int/news/item/26-05-2021-gacvs-myocarditis-reported-with-covid-19-mrna-vaccines
- Centers for Disease Control and Prevention, Advisory Committee on Immunization Practices (ACIP).
 COVID-19 Vaccine Safety Technical (VaST) Work Group report August 30, 2021 [Internet]. Atlanta,
 GA: Centers for Disease Control and Prevention; 2021 [cited 2021 Oct 01]. Available from:
 https://www.cdc.gov/vaccines/acip/meetings/downloads/slides-2021-08-30/05-COVID-Lee-508.pdf
- 4. Klein N; Kaiser Permanente Vaccine Study Center. Myocarditis analyses in the Vaccine Safety Datalink: rapid cycle analyses and "head-to-head" product comparisons [Internet]. Presented at: Advisory Committee on Immunization Practices (ACIP) meeting. 2021 Oct 20-21; Atlanta, GA. 2021 [cited 2022 Jan 12]. Available from:https://stacks.cdc.gov/view/cdc/110921
- Su JR. Myopericarditis following COVID-19 vaccination: updates from the Vaccine Adverse Event Reporting System (VAERS) [Internet]. Atlanta, GA: Centers for Disease Control and Prevention; 2021 [cited 2022 Jan 12]. Available from: https://www.cdc.gov/vaccines/acip/meetings/downloads/slides-2021-10-20-21/07-COVID-Su-508.pdf
- Oster M. mRNA COVID-19 vaccine-associated myocarditis [Internet]. Atlanta, GA: Centers for
 Disease Control and Prevention; 2021 [cited 2022 Jan 12]. Available from:
 https://www.cdc.gov/vaccines/acip/meetings/downloads/slides-2021-11-2-3/04-COVID-Oster-508.pdf
- 7. Le Vu S, Bertrand M, Jabagi M-J, Botton J, Drouin J, Baricault B, et al. Association entre les vaccins COVID-19 à ARN messager et la survenue de myocardite et péricardite chez les personnes de 12 à 50 ans en France Etude à partir des données du Système National des Données de Santé (SNDS) [Internet]. Paris: Assurance Maladie; 2021 [cited 2022 Jan 12]. Available from: https://assurance-maladie.pdf
 pericardite assurance-maladie.pdf
- 8. Abraham N, Spruin S, Rossi T, Fireman B, Zafack J, Blaser C, et al. Myocarditis and/or pericarditis risk after mRNA COVID-19 vaccination: a Canadian head to head comparison of BNT162b2 and mRNA-1273 vaccines. SSRN 3988612 [Preprint]. 2021 Dec 28 [cited 2022 Jan 12]. Available from: https://ssrn.com/abstract=3988612

- 9. Husby A, Hansen J V, FosbÃ, I E, Thiesson E M, Madsen M, Thomsen R W et al. SARS-CoV-2 vaccination and myocarditis or myopericarditis: population based cohort study. BMJ. 2021;375:e068665. Available from: https://doi.org/10.1136/bmj-2021-068665
- National Advisory Committee on Immunizations. Recommendations on the use of COVID-19
 vaccines [Internet]. Ottawa, ON: Government of Canada; 2020 [modified 2021 Sep 28; cited 2021
 Oct 04]. Available from: https://www.canada.ca/content/dam/phac-aspc/documents/services/immunization/national-advisory-committee-on-immunization-naci/recommendations-use-covid-19-vaccines/recommendations-use-covid-19-vaccines-en.pdf
- 11. Government of Ontario. Ontario recommends the use of Pfizer-BioNTech COVID-19 vaccine for individuals aged 18-24 years old [Internet]. Toronto, ON: Queen's Printer for Ontario; 2021 [modified 2021 Sep 29; cited 2021 Dec 04]. Available from: https://news.ontario.ca/en/statement/1000907/ontario-recommends-the-use-of-pfizer-biontech-covid-19-vaccine-for-individuals-aged-18-24-years-old
- 12. Ontario. Ministry of Health. COVID-19 vaccine information sheet (age 12+): Version 1.0 [Internet]. Toronto, ON: Queen's Printer for Ontario; 2021 [modified 2021 Dec 14; cited 2022 Jan 12]. Available from:
 https://www.health.gov.on.ca/en/pro/programs/publichealth/coronavirus/docs/vaccine/COVID-19 vaccine info sheet.pdf
- 13. National Advisory Committee on Immunizations. An Advisory Committee Statement (ACS) –Rapid response: updated recommendation on the use of authorized COVID-19 vaccines in individuals aged 12 years and older in the context of myocarditis and pericarditis reported following mRNA COVID-19 vaccines [Internet]. Ottawa, ON: Public Health Agency of Canada; 2021 [cited 2022 Jan 12]. Available from: <a href="https://www.canada.ca/content/dam/phac-aspc/documents/services/immunization/national-advisory-committee-on-immunization-naci/rapid-response-recommendation-use-covid-19-vaccines-individuals-aged-12-years-older-myocarditis-pericarditis-reported-following-mrna-vaccines/rapid-response-recommendation-use-covid-19-vaccines-individuals-aged-12-years-older-myocarditis-pericarditis-reported-following-mrna-vaccines.pdf
- 14. Paterlini M. Covid-19: Sweden, Norway, and Finland suspend use of Moderna vaccine in young people "as a precaution". BMJ. 2021;375:n2477. Available from: https://doi.org/10.1136/bmj.n2477
- 15. Ontario Agency for Health Protection and Promotion (Public Health Ontario). Myocarditis and pericarditis after COVID-19 mRNA vaccines [Internet]. Toronto, ON: Queen's Printer for Ontario; 2021 [cited 2021 Dec 14]. Available from: https://www.publichealthontario.ca/-/media/documents/ncov/vaccines/2021/11/myocarditis-pericarditis-mrna-vaccines.pdf?sc_lang=en
- 16. Brighton Collaboration. Myocarditis case definition [Internet]. Decatur, GA: Brighton Collaboration; 2021 [modified 2021 Jul 16; cited 2021 Oct 01]. Available from: https://brightoncollaboration.us/myocarditis-case-definition-update/
- 17. Brighton Collaboration. Pericarditis case definition [Internet]. Decatur, GA: Brighton Collaboration; 2021 [modified 2021 Jul 16; cited 2021 Oct 01]. Available from: https://brightoncollaboration.us/myocarditis-case-definition-update/

- 18. Government of Canada. Vaccine safety and pharmacovigilance: Canadian Immunization Guide [Internet]. Ottawa, ON: Government of Canada; 2019 [modified 2019 Dec 23; cited 2021 Oct 4]. Available from: https://www.canada.ca/en/public-health/services/publications/healthy-living/canadian-immunization-guide-part-2-vaccine-safety/page-2-vaccine-safety/html
- 19. Barda N, Dagan N, Ben-Shlomo Y, Kepten E, Waxman J, Ohana R et al. Safety of the BNT162b2 mRNA Covid-19 vaccine in a nationwide setting. N Engl J Med. 2021;385(12):1078-90. Available from: https://doi.org/10.1056/NEJMoa2110475
- 20. Ontario Agency for Health Protection and Promotion (Public Health Ontario). COVID-19 vaccine uptake in Ontario: December 14, 2020 to November 21, 2021 [Internet]. Toronto, ON: Queen's Printer for Ontario; 2021 [cited 2021 Dec 04]. Available from: https://www.publichealthontario.ca/-/media/documents/ncov/epi/covid-19-vaccine-uptake-ontario-epi-summary.pdf?sc_lang=en

Appendix A

Table A1. Number of myocarditis/pericarditis reports and doses administered following the Pfizer-BioNTech Comirnaty COVID-19 vaccine by dose number, age, and gender: Ontario, December 13, 2020 to November 21, 2021

Gender	Age group	Dose Number	Number of myocarditis/pericarditis reports	Doses administered
Female	12-17	1	7	415,041
Female	12-17	2	7	395,409
Female	18-24	1	5	440,749
Female	18-24	2	2	346,199
Female	25-29	1	2	349,804
Female	25-29	2	4	275,611
Female	30-39	1	5	684,839
Female	30-39	2	8	547,227
Female	40+	1	9	2,542,427
Female	40+	2	15	2,252,109
Male	12-17	1	19	430,972
Male	12-17	2	44	409,216
Male	18-24	1	17	446,907
Male	18-24	2	25	344,961
Male	25-29	1	11	348,795
Male	25-29	2	6	265,363
Male	30-39	1	8	642,824
Male	30-39	2	11	491,137
Male	40+	1	17	2,164,216
Male	40+	2	21	1,906,861

Table A2. Number of myocarditis/pericarditis reports and doses administered following the Moderna Spikevax COVID-19 vaccine by dose number, age and gender: Ontario, December 13, 2020 to November 21, 2021

Gender	Age group	Dose Number	Number of myocarditis/pericarditis reports	Doses administered
Female	12-17	1	0	1,216
Female	12-17	2	0	2,364
Female	18-24	1	2	119,027
Female	18-24	2	12	189,536
Female	25-29	1	1	93,603
Female	25-29	2	2	149,926
Female	30-39	1	1	184,364
Female	30-39	2	7	295,021
Female	40+	1	5	622,887
Female	40+	2	5	1,127,269
Male	12-17	1	0	1,102
Male	12-17	2	0	2,263
Male	18-24	1	2	137,900
Male	18-24	2	68	203,625
Male	25-29	1	5	112,837
Male	25-29	2	18	171,545
Male	30-39	1	1	204,816
Male	30-39	2	22	324,154
Male	40+	1	8	586,832
Male	40+	2	20	1,102,262

Appendix B

Table B1. Number of myocarditis/pericarditis reports and doses administered following the Pfizer-BioNTech Comirnaty COVID-19 vaccine by dose number, age and gender among individuals who initiated their vaccination in the enhanced surveillance period: Ontario, June 1, 2021 to November 21, 2021

Gender	Age group	Dose Number	Number of myocarditis/pericarditis reports	Doses administered
Female	12-17	1	6	285,512
Female	12-17	2	5	267,540
Female	18-24	1	3	165,307
Female	18-24	2	2	132,720
Female	25-29	1	0	120,996
Female	25-29	2	2	97,169
Female	30-39	1	3	224,765
Female	30-39	2	4	180,300
Female	40+	1	2	333,897
Female	40+	2	3	275,788
Male	12-17	1	15	304,395
Male	12-17	2	32	284,459
Male	18-24	1	8	207,719
Male	18-24	2	16	165,285
Male	25-29	1	6	145,967
Male	25-29	2	3	115,587
Male	30-39	1	4	236,241
Male	30-39	2	4	185,102
Male	40+	1	4	348,451
Male	40+	2	2	285,755

Table B2. Number of myocarditis/pericarditis reports and doses administered following the Moderna Spikevax COVID-19 vaccine by dose number, age and gender among individuals who initiated their vaccination in the enhanced surveillance period: Ontario, June 1, 2021 to November 21, 2021

Gender	Age group	Dose Number	Number of myocarditis/pericarditis reports	Doses administered
Female	12-17	1	0	391
Female	12-17	2	0	642
Female	18-24	1	0	42,637
Female	18-24	2	5	55,157
Female	25-29	1	0	33,294
Female	25-29	2	1	42,532
Female	30-39	1	0	58,457
Female	30-39	2	3	76,103
Female	40+	1	2	102,431
Female	40+	2	0	115,722
Male	12-17	1	0	407
Male	12-17	2	0	671
Male	18-24	1	2	59,298
Male	18-24	2	22	69,939
Male	25-29	1	4	46,786
Male	25-29	2	10	55,935
Male	30-39	1	1	72,130
Male	30-39	2	8	90,153
Male	40+	1	5	124,309
Male	40+	2	2	135,566

Appendix C

Table C1. Number of myocarditis reports and doses administered following the Pfizer-BioNTech Comirnaty COVID-19 vaccine by dose number, age, and gender: Ontario, December 13, 2020 to November 21, 2021

Gender	Age group	Dose Number	Number of myocarditis reports	Doses administered
Female	12-17	1	4	415,041
Female	12-17	2	6	395,409
Female	18-24	1	5	440,749
Female	18-24	2	1	346,199
Female	25-29	1	2	349,804
Female	25-29	2	3	275,611
Female	30-39	1	2	684,839
Female	30-39	2	5	547,227
Female	40+	1	3	2,542,427
Female	40+	2	5	2,252,109
Male	12-17	1	15	430,972
Male	12-17	2	36	409,216
Male	18-24	1	8	446,907
Male	18-24	2	21	344,961
Male	25-29	1	5	348,795
Male	25-29	2	5	265,363
Male	30-39	1	4	642,824
Male	30-39	2	11	491,137
Male	40+	1	5	2,164,216
Male	40+	2	4	1,906,861

Data notes: Only includes those reports that have a diagnosis of myocarditis, myopericarditis or perimyocarditis and meet the Brighton Collaboration levels 1 to 3 for myocarditis.

Data source: CCM, COVax_{ON}

Table C2. Number of myocarditis reports and doses administered following the Moderna Spikevax COVID-19 vaccine by dose number, age and gender: Ontario, December 13, 2020 to November 21, 2021

Gender	Age group	Dose Number	Number of myocarditis reports	Doses administered
Female	12-17	1	0	1,216
Female	12-17	2	0	2,364
Female	18-24	1	1	119,027
Female	18-24	2	12	189,536
Female	25-29	1	1	93,603
Female	25-29	2	1	149,926
Female	30-39	1	0	184,364
Female	30-39	2	5	295,021
Female	40+	1	3	622,887
Female	40+	2	1	1,127,269
Male	12-17	1	0	1,102
Male	12-17	2	0	2,263
Male	18-24	1	0	137,900
Male	18-24	2	64	203,625
Male	25-29	1	5	112,837
Male	25-29	2	15	171,545
Male	30-39	1	0	204,816
Male	30-39	2	19	324,154
Male	40+	1	4	586,832
Male	40+	2	13	1,102,262

Data notes: Only includes those reports that have a diagnosis of myocarditis, myopericarditis or perimyocarditis and meet the Brighton Collaboration levels 1 to 3 for myocarditis.

Citation

Ontario Agency for Health Protection and Promotion (Public Health Ontario). Myocarditis and pericarditis following vaccination with COVID-19 mRNA vaccines in Ontario: December 13, 2020 to November 21, 2021. Toronto, ON: Queen's Printer for Ontario; 2022.

Disclaimer

This document was developed by Public Health Ontario (PHO). PHO provides scientific and technical advice to Ontario's government, public health organizations and health care providers. PHO's work is guided by the current best available evidence at the time of publication. The application and use of this document is the responsibility of the user. PHO assumes no liability resulting from any such application or use. This document may be reproduced without permission for non-commercial purposes only and provided that appropriate credit is given to PHO. No changes and/or modifications may be made to this document without express written permission from PHO.

Public Health Ontario

Public Health Ontario is an agency of the Government of Ontario dedicated to protecting and promoting the health of all Ontarians and reducing inequities in health. Public Health Ontario links public health practitioners, front-line health workers and researchers to the best scientific intelligence and knowledge from around the world.

For more information about PHO, visit publichealthontario.ca.

©Queen's Printer for Ontario, 2022

